



Provider Enrollment: Completing the CMS-855B Paper Application

1/14/2025

Closed Captioning: Auto-generated closed captioning is enabled in this course and is at best 70-90% accurate. Words prone to error include specialized terminology, proper names and acronyms.





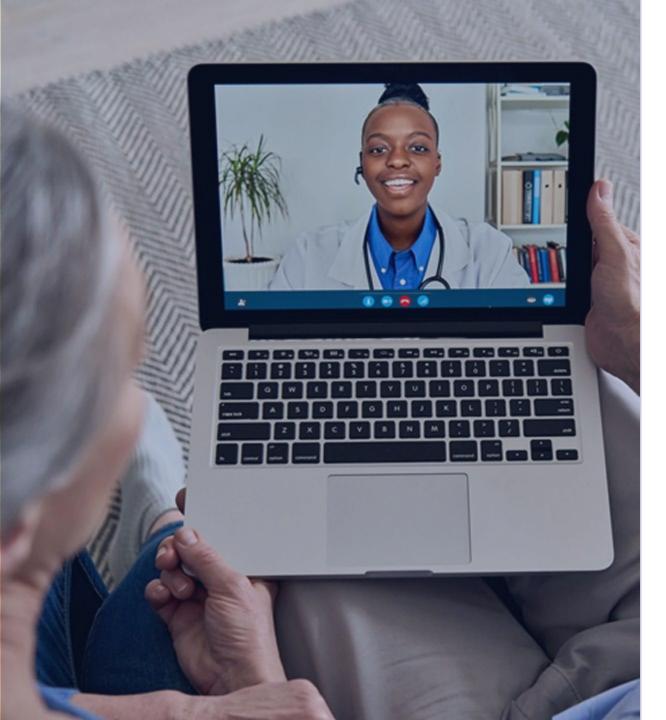


Disclaimer

National Government Services, Inc. has produced this material as an informational reference for providers furnishing services in our contract jurisdiction. National Government Services employees, agents, and staff make no representation, warranty, or guarantee that this compilation of Medicare information is error-free and will bear no responsibility or liability for the results or consequences of the use of this material. Although every reasonable effort has been made to assure the accuracy of the information within these pages at the time of publication, the Medicare Program is constantly changing, and it is the responsibility of each provider to remain abreast of the Medicare Program requirements. Any regulations, policies and/or guidelines cited in this publication are subject to change without further notice. Current Medicare regulations can be found on the <u>CMS website</u>.







Recording

Attendees/providers are never permitted to record (tape record or any other method) our educational events. This applies to webinars, teleconferences, live events and any other type of National Government Services educational events.



Today's Presenters



- Provider Outreach and Education Consultants
 - Susan Stafford PMP, COA, AMR
 - Laura Brown, CPC







Agenda


- <u>CMS-855B Paper Application</u>
 - Completing Each Section and Tips to Avoid Processing Delays
- <u>Supporting Documentation</u>
- Process After Submission
- <u>Check Application Status</u>
- <u>Resources</u>





CMS-855B Paper Application










Who Should Complete This Application

 Group practices, clinics and suppliers such as independent laboratories, ambulance suppliers, portable X-ray suppliers, ambulatory surgical centers, etc.







Additional Instructions

BILLING NUMBER AND NATIONAL PROVIDER IDENTIFIER INFORMATION

The Provider Transaction Access Number (PTAN), often referred to as a Medicare Supplier Number or Medicare Billing Number, is a generic term for any number other than the National Provider Identifier (NPI) that is used by a supplier bill the Medicare program.

The NPI is the standard unique health identifier for health care providers and suppliers and is assigned by the National Plan and Provider Enumeration System (NPPES). To enroll in Medicare, you must obtain an NPI and furnish it on this application prior to enrolling in Medicare or when submitting a change to your existing Medicare enrollment information. Applying for the NPI is a process separate from Medicare enrollment. As a supplier, it is your responsibility to determine if you have "subparts." A subpart is a component of an organization (supplier) that furnishes healthcare and is not itself a legal entity. If you do have subparts, you must determine if they should obtain their own unique NPIs. Before you complete this enrollment application, you need to make those determinations and obtain NPI(s) accordingly. To obtain an NPI, you may apply online at <u>https://NPPES.cms.hhs.gov</u>. For more information about NPI enumeration, visit www.cms.gov/Regulations-and-Guidance/Administrative-Simplification/NationalProvidentStand/enumeration

NOTE: The Legal Business Name (LBN) and Tax Identification Number (TIN) that you furnish in section 2A must be the same LBN and TIN you used to obtain your NPI. Once this information is entered into PECOS from this application, your LBN, TIN and NPI must match exactly in both PECOS and NPPES.

Organizational Health Care Providers (Entity Type 2): organizational health care providers are eligible for an Entity Type 2 NPI (Organizations). Organizational health care providers may have a single employee or thousands of employees. Examples of organizational providers include hospitals, home health agencies, groups/clinics, nursing homes, ambulance companies, health care provider corporations formed by groups/ individuals, and single member LLGs with an EIN, not individual health care providers.

Important: For NPI purposes, sole proprietors and sole proprietorships are considered to be "Type 1" providers. Organizations (e.g., corporations, partnerships) are treated as "Type 2" entities. When reporting the NPI of a sole proprietor on this application, therefore, the individual's Type 1 NPI should be reported; for organizations: the Type 2 NPI should be trunished.

To obtain an NPI, you may apply online at https://NPPES.cms.hhs.gov.

INSTRUCTIONS FOR COMPLETING AND SUBMITTING THIS APPLICATION

All information on this form is required with the exception of those fields specifically marked as "optional." Any field marked as optional is not required to be completed nor does it need to be updated or reported as a "change of information" as required in 42 C.F.R. section 424.516. However, it is highly recommended that if reported, these fields be kept up-to-date.

- This form must be typed. It may not be handwritten. If portions of this form are handwritten, the
 application may be returned to you by your MAC.
- When necessary to report additional information, copy and complete the applicable section as needed.
- Attach all required supporting documentation.

CMS-855B (Rev. 03/2021)

· Keep a copy of your completed Medicare enrollment package for your own records.

TIPS TO AVOID DELAYS IN YOUR ENROLLMENT

- To avoid delays in the enrollment process, you should:
- · Complete all required sections, as shown in section 1.
- Ensure that the legal business name shown in section 2 matches the name on the tax documents.
- Ensure that the correspondence address shown in section 2 is the supplier's address.
- Enter your NPI(s) in the applicable section(s).
- Include the Electronic Funds Transfer (EFT) Authorization Agreement (when applicable) with your enrollment
 application with a voided check or bank letter.
- Sign and date section 15.
- · Ensure all supporting documents are sent to your designated MAC.
- The supplier pays the required application fee (via https://pecos.cms.hhs.gov/pecos/feePaymentWelcome.do)
 upon initial enrollment, the addition of a new business location, revalidation and, if requested, reactivation
 PRIOR to completing and submitting this application to the MAC.

ADDITIONAL INFORMATION

- You may visit our website to learn more about the enrollment process via the Internet-Based Provider Enrollment Chain and Ownership System (PECOS) at <a href="https://www.cms.gov/Medicare/Provider-Enrollment-and-certification/Medicare/Provider-Enrollment-Enrollm
- The MAC may request additional documentation to support and validate information reported on this application. You are responsible for providing this documentation within 30 days of the request per 42 C.F.R. section 424.525(a)(1).
- The information you provide on this form is protected under 5 U.S.C. section 552(b)(4) and/or (b)(6), respectively. For more information, see the last page of this application to read the Privacy Act Statement.

ACRONYMS COMMONLY USED IN THIS APPLICATION

ber

C.F.R.: Code of Federal Regulations	NPI: National Provider Identifier
EFT: Electronic Funds Transfer	NPPES: National Plan and Provider Enumeration
EIN: Employer Identification Number	System
IHS: Indian Health Service	OTP: Opioid Treatment Program
IRS: Internal Revenue Service	PTAN: Provider Transaction Access Number also
LBN: Legal Business Name	referred to as the Medicare Identification Numb
LLC: Limited Liability Corporation	SSN: Social Security Number
MAC: Medicare Administrative Contractor	TIN: Tax Identification Number

DEFINITIONS

- NOTE: For the purposes of this CMS-855B application, the following definitions apply:
- · Add: You are adding additional enrollment information to your existing information (e.g. practice
- locations).

 Change: You are replacing existing information with new information (e.g. billing agency, managing
- employee) or updating existing information (e.g. change in suite #, telephone #).
- Remove: You are removing existing enrollment information.

WHERE TO MAIL YOUR APPLICATION

Send this completed application with original signatures and all required documentation to your designated MAC. The MAC that services your State is responsible for processing your enrollment application. To locate the mailing address for your designated MAC, go to <u>www.cms.gov/MedicareProviderSupErroll</u>.

CMS-855B (Rev. 03/2021





Section 1: Basic Information

- A. Reason for Submitting this Application
 - Mark and complete entire application for
 - ✓ New enrollee
 - \checkmark Enrolling with another MAC
 - ✓ Revalidating
 - ✓ Reactivating
 - Mark and complete specified section if
 - ✓ Reporting a change; or
 - ✓ Voluntarily terminating

ALL APPLICANTS MUST COMPLETE THIS SECTION	
A. REASON FOR SUBMITTING THIS APPLICATION	
Check one box and complete the required sections of this app	lication as indicated.
You are a new enrollee in Medicare	Complete all applicable sections
	Ambulance suppliers must complete Attachment 1
	IDTF suppliers must complete Attachment 2
	OTPs must complete Attachment 3
You are enrolling with another Medicare Administrative	Complete all applicable sections
Contractor (MAC)	Ambulance suppliers must complete Attachment 1
	IDTF suppliers must complete Attachment 2
	OTPs must complete Attachment 3
You are revalidating your Medicare enrollment	Complete all applicable sections
	Ambulance suppliers must complete Attachment 1
	IDTF suppliers must complete Attachment 2
	OTPs must complete Attachment 3
You are reactivating your Medicare enrollment	Complete all applicable sections
	Ambulance suppliers must complete Attachment 1
	IDTF suppliers must complete Attachment 2
	OTPs must complete Attachment 3
You are reporting a change to your Medicare enrollment information	Go to section 1B below
□ You are voluntarily terminating your Medicare enrollment	Section 1, 2A1, 13 (optional), and 15
Effective date of termination (mm/dd/yyyy):	Employers terminating Physician Assistants must complete sections 1, 2A1, 2F, 13
Medicare Identification Number:	(optional), and 15
Weakare identification Number.	





Section 1: Basic Information

- B. What Information is Changing?
 - Optional during revalidation
 - Check all that apply

VHAT INFORMATION IS CHANGING? ck all that apply and complete the required sections. ise note: When reporting ANY information, sections 1, ition to the information that is changing within the re	
nging Information	Required Sections
lusiness Identifying Information	 2A1, 3, 12, 13 (optional) and 15 and 6 for the signer if that authorized or delegated official has not been established for this supplier
inal Adverse Legal Actions	 241, 3, 12, 13 (optional) and 15 and 6 for the signer if that authorized or delegated official has not been established for this supplier
Aedical Specialty Information	1, 2A, 2B, 3, 4, 12, 13 (optional), and 15 and 6 for the signer if that authorized or delegated official has not been established for this supplier
upplier Specific Information	 2, 2A1, 2A2-2A4, 2B-2F (as applicable), 3, 12, 13 (optional), and 15 and 6 for the signer if that authorized or delegated official has not been established for this supplier
hysician Assistant Employment Terminations	 2A1, 2F, 3, 13 (optional) and 15 and 6 for the signer if that authorized or delegated official has not been established for this supplier
rivate Practice Business Information	1, 2A, 3, 4A, 12, 13 (optional) and 15 and 6 for the signer if that authorized or delegated official has not been established for this supplier
Change of Ownership (Hospitals, Hospital Departments, Fortable X-Ray Suppliers and Ambulatory Surgical Cente Only)	Complete all sections and provide a copy of the sales agreement
Ownership Interest and/or Managing Control Informatio Organizations)	In 1, 2A1, 3, 5, 13, and 15, and 6 for the signer if that authorized or delegated official has not been established for this supplier
Ownership Interest and/or Managing Control Informatio Individuals)	 n 1, 2A1, 3, 6, 13, and 15, and another 6 for the signer if that authorized or delegated official has not been established for this supplier
Aanaging Employee Information	1, 2A1, 3, 6, 12, 13 (optional), and 15 and 6 for the signer if that authorized or delegated official has not been established for this supplier
58 (Rev. 032021)	





Section 1: Basic Information

Required Sections
 2A, 3, 12, 13 (optional) and 15 AND sections 2A3, 2A4, 4A, 48, 4C, and/or 4E as applicable for the address that is being changed and 6 for the signer if that authorized or delegated official has not been established for this supplier
1, 2A1, 3, 8, 13 (optional) and 15 and 6 for the signer if that authorized or delegated official has not been established for this supplier
1, 2A1, 3, 13, 15A1 (if you are an Authorized Official) or 15B1 (if you are a delegated official), and another 6 for the signer if that authorized or delegated official has not been established for this supplier
1, 2A1, 3, 12 (if applicable), 13 (optional) and 15 and the applicable section or sub-section that is changing and 6 for the signer if that authorized or delegated official has not been established for this supplier
Required Sections
1, 2A, 3, 12, 13 (optional) and 15 and 6 for the signer if that authorized or delegated official has not been established for this supplier
Attachment 1(A) 1, 2A, 3, 12, 13 (optional) and 15 and 6 for the signer if that authorized or delegated official has not been established for this supplier Attachment 1(B)
1, 2A, 3, 12, 13 (optional) and 15 and 6 for the
signer if that authorized or delegated official has not been established for this supplier Attachment 1(C)
-

ATTACHMENT 2: INDEPENDENT DIAGNOSTIC TESTING FACILITIE	S (ONLY)
Changing Information	Required Sections
CPT-4 and HCPCS Codes	1, 2A, 3, 12, 13 (optional) and 15 and 6 for th signer if that authorized or delegated official has not been established for this supplier Attachment 2(B)
Interpreting Physician Information	1, 2A, 3, 12, 13 (optional) and 15 and 6 for th signer if that authorized or delegated official has not been established for this supplier
Personnel (Technicians) Who Perform Tests	Attachment 2(C) 1, 2A, 3, 12, 13 (optional) and 15 and 6 for th signer if that authorized or delegated official has not been established for this supplier
	Attachment 2(D)
Supervising Physicians	1, 2A, 3, 12, 13 (optional) and 15 and 6 for th signer if that authorized or delegated official has not been established for this supplier
	Attachment 2(E)
Changing Information Opioid Treatment Program Personnel – Ordering Personnel	Required Sections 1, 2A1, 3, 12, 13 (optional) and 15 and 6 for
ATTACHMENT 3: OPIOID TREATMENT PROGRAMS (ONLY) Changing Information Opioid Treatment Program Personnel – Ordering Personnel	1, 2A1, 3, 12, 13 (optional) and 15 and 6 for
Identification	the signer if that authorized or delegated official has not been established for this supplier Attachment 3A
Opioid Treatment Program Personnel – Dispensing Personnel Identification	1, 2A1, 3, 12, 13 (optional) and 15 and 6 for the signer if that authorized or delegated official has not been established for this supplier Attachment 3B
	the signer if that authorized or delegated official has not been established for this supplier





A. Supplier Identification Information

- 1. Business Information
 - Indicate legal business name and TIN as it appears on the IRS document
 - Indicate other name and identify the type of business structure
- 2. License/Certification/ Registration Information
 - Provide state license information

A. SUPPLIER IDENTIFICATION	INFORMATION		
1. BUSINESS INFORMATION			
Legal Business Name as Reported to the	Internal Revenue Service		Tax Identification Number (TIN)
Medicare Identification Number (PTAN)	(if issued)	National Provider Identif	ier (NPI)
Other Name (if applicable)			
Type of Other Name (if applicab	le). Check box indicat	ing Type of Other Nam	ne:
Former Legal Business Name			
Doing Business As Name			
Other (Describe):			
government supplier, indicate "I provide an IRS Form 501(c)(3)). Proprietary Non-Profit (Submit IRS Form 5 Disregarded Entity (Submit IRS NOTE: If a checkbox identifying	01(c)(3) S Form 8832)		
Identify the type of organization Corporation Limited Liability Company	nal structure of this su	pplier: (Check one)	
Partnership			
Sole Proprietor			
Other (Specify):		-	
Is this supplier an Indian Health	Service (IHS) Facility?.		OYes ONo
2. LICENSE/CERTIFICATION/REGIS Complete the appropriate subse subsection is associated with you	ction(s) below for you	r supplier type as you	
a. Active License Information			
License Not Applicable			
License Number	Effective Date (mm/dd	(עניניני)	State Where Issued
	1		1





- A. Supplier Identification Information (continued)
 - 2. License/Certification/ Registration Information
 - 3. Correspondence Mailing Address
 - Cannot be a billing agency address
 - If change, furnish effective date
 - 4. Medical Record Correspondence Address
 - Check box if same as correspondence address
 - Cannot be a billing agency address

	n			
Complete the appropriate subsec subsection is associated with your you are certified by a national er	r supplier type, cl	heck the box stating th	e information	is not applicable. *If
Certification Not Applicable				
Certification Number	Effective Date (m	m/dd/yyyy)	State Where	e Issued*
Certifying Entity (Specialty Board, State,	Other)			
3. CORRESPONDENCE MAILING A	DDRESS			
This is the address where corresp MAC. This address cannot be a bi				
If you are reporting a change to any current Correspondence Mail	ing Address on f		theck the box	below. This will replace
Change Effective Date	(mm/dd/yyyy):			
Attention (optional)				
Correspondence Mailing Address Line 1 (P.O. Box or Street Na	me and Number)		
Correspondence Mailing Address Line 2 (Suite Room Ant #	atc.)		
correspondence maning Address time 2 (Suite, Noom, Apr. =,	eu.)		
City/Town		State		ZIP Code + 4
Telephone Number (if applicable)	Fax Number (if a	applicable)	E-mail Address (if applicable)
4. MEDICAL RECORD CORRESPON				
This is the address where the me by your designated MAC. This inf				
Check here if your Medical Ree Address in section 2A3 (above)			mailed to you	r Correspondence
If you are reporting a change to replace any current Medical Reco			ddress, check t	he box below. This wil
Change Effective Date	(mm/dd/yyyy):			
Attention (optional)				
Medical Record Correspondence Mailing	Address Line 1 (P.O.	Box or Street Name and Num	nber)	
Medical Record Correspondence Mailing	Address Line 2 (Suite	, Room, Apt. #, etc.)		
City/Town		State		ZIP Code + 4
Telephone Number (if applicable)	Fax Number (if a	applicable)	E-mail Address (if applicable)





B. Type of Supplier

C. Hospitals Only

- 1. Answer question then follow instructions
- 2. List each hospital department if billing separately along with PTANs and NPIs

SECTION 2: IDENTIFYING INFORMATION (Continued)

B. TYPE OF SUPPLIER

Check the appropriate box to identify the type of supplier you are enrolling as with Medicare. If you are more than one type of supplier, submit a separate application for each type. If you change the type of service that you provide (i.e., become a different supplier type), submit a new application.

Your organization must meet all Federal and State requirements for the type of supplier checked below.

Type of Supplier: (Check one only)

Ambulance Service Supplier
Ambulatory Surgical Center
Clinic/Group Practice
Hospital Department(s)
Independent Clinical Laboratory
Independent Diagnostic Testing Facility
Intensive Cardiac Rehabilitation
Mammography Center

Mass Immunization (Roster Biller Only)
 Opioid Treatment Program
 Pharmacy
 Physical/Occupational Therapy Group in Private
 Practice
 Portable X-ray Supplier
 Radiation Therapy Center
 Other (Specify):

Note: Only use "other" checkbox if your supplier type is eligible to enroll and bill the Medicare program but is not reflected in the list of suppliers. If you are unsure if you are eligible to enroll contact your designated MAC before you submit this application.

C. HOSPITALS ONLY

This section should only be completed by hospitals that are currently enrolled or enrolling with a MAC (the Part A Medicare contractor), and will be billing a MAC for Medicare Part B services, as follows:

- · Hospitals requiring a Part B billing number to provide pathology services.
- Hospitals requiring a Medicare Part B billing number to provide purchased tests to other Medicare Part B billers.
- If the hospital requires more than one departmental Part B billing number to bill for Part B practitioner services, list each department needing a number.

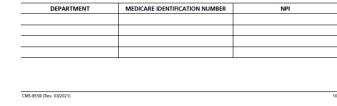
If your organization is not a hospital, and believes it will need a Part B billing number, contact the designated MAC to determine if this form should be submitted.

NOTE: Only complete this section if the clinic/hospital department is located within the hospital. If your hospital is enrolling a clinic that is not located within the hospital, do not complete this section.

Check "Clinic/Group Practice" in section 2B and complete this entire application for the clinic/group practice 1. Are you going to:

bill for the entire hospital with one billing number? (If yes, continue to section 2D.)
 separately bill for each hospital department? (If yes, answer question 2.)

2. List the hospital departments for which you plan to bill separately:





1!

NGSN

D. PT/OT Groups Only

- PT/OT in group setting
- Complete all Yes/No questions
- E. Accreditation for Ambulatory Surgical Centers
 - Check accredited or not accredited
 - Name of accredited organization and accredited effective date or expiration date
- F. Employer Terminating Physician Assistants Only
 - If a physician assistant is no longer active with your group/clinic: identify termination date, name, PTAN and NPI

Effective Date of Current Accreditation (mmldd/yyyy) Effective Date of Current Accreditation (mmldd/yyyy) F. EMPLOYER TERMINATING EMPLOYMENT ARRANGEMENT WITH ONE OR MORE PHYSICIAN ASSISTANTS Complete this section if you are a health care provider corporation and you are discontinuing the employment arrangement of a PA(s). Health care provider corporations must also complete section 2A1 with your					
2. Does this group maintain private office space?					~ •
3. Does this group own, lease, or rent its private office space?					
4. Is this private office space used exclusively for the group's private practice?					
5. Does this group provide PT/OT services outside of its office and/or patients' homes?					
If you responded YES to questions 2, 3, or 4 above, you must have and attach a copy of any written agreement that gives the group exclusive use of the office space for PT/OT services. E. ACCREDITATION FOR AMBULATORY SURGICAL CENTERS (ASCs) ONLY NOTE: Copy and complete this section if more than one accreditation needs to be reported. Check one of the following and furnish any additional information as requested: The enrolling ASC supplier is accredited. The enrolling ASC supplier is not accredited (includes exempt suppliers). Name of Accrediting Organization Effective Date of Current Accreditation (mmiddlyyyy) Effective Date of Current Accreditation (mmiddlyyyy) F. EMPLOYER TERMINATING EMPLOYMENT ARRANGEMENT WITH ONE OR MORE PHYSICIAN ASSISTANTS Complete this section if you are a health care provider corporation and you are discontinuing the employment arrangement of a PA(s). Health care provider corporations must also complete section 2A1 with your organizational information.					
that gives the group exclusive use of the office space for PT/OT services. E. ACCREDITATION FOR AMBULATORY SURGICAL CENTERS (ASCs) ONLY NOTE: Copy and complete this section if more than one accreditation needs to be reported. Check one of the following and furnish any additional information as requested: The enrolling ASC supplier is accredited. The enrolling ASC supplier is not accredited (includes exempt suppliers). Name of Accrediting Organization Effective Date of Current Accreditation (mmlddlyyyy) Expiration of Current Accreditation (mmlddlyyyy) F. EMPLOYER TERMINATING EMPLOYMENT ARRANGEMENT WITH ONE OR MORE PHYSICIAN ASSISTANTS Complete this section if you are a health care provider corporation and you are discontinuing the employment arrangement of a PA(S). Health care provider corporations must also complete section 2A1 with your organizational information. EFFECTIVE DATE PA'S MEDICARE	Does this group provide PT/	/OT services outside of i	its office and/or patients' hon	nes? 🔿 Yes	⊖ No
NOTE: Copy and complete this section if more than one accreditation needs to be reported. Check one of the following and furnish any additional information as requested: The enrolling ASC supplier is accredited. The enrolling ASC supplier is not accredited (includes exempt suppliers). Name of Accrediting Organization Effective Date of Current Accreditation (mmiddlyyyy) Expiration of Current Accreditation (mmiddlyyyy) Expiration of Current Accreditation (mmiddlyyyy) Exposed for the section if you are a health care provider corporation and you are discontinuing the employment arrangement of a PAG). Health care provider corporations must also complete section 2A1 with your organizational information. EFFECTIVE DATE PA'S MEDICARE				py of any written agr	eement
Check one of the following and furnish any additional information as requested:	E. ACCREDITATION FOR AM	BULATORY SURGICAL	CENTERS (ASCs) ONLY		
	NOTE: Copy and complete this	section if more than o	ne accreditation needs to be	reported.	
The enrolling ASC supplier is not accredited (includes exempt suppliers). Name of Accrediting Organization Effective Date of Current Accreditation (mmiddlyyyy) Expiration of Current Accreditation (mmiddlyyyy) E. EMPLOYER TERMINATING EMPLOYMENT ARRANGEMENT WITH ONE OR MORE PHYSICIAN ASSISTANTS Complete this section if you are a health care provider corporation and you are discontinuing the employment arrangement of a PA(s). Health care provider corporations must also complete section 2A1 with your organizational information. EFFECTIVE DATE PA'S MEDICARE			al information as requested:		
Name of Accrediting Organization Effective Date of Current Accreditation (mm/dd/yyyy) Exploration of Current Accreditation (mm/dd/yyyy) F. EMPLOYER TERMINATING EMPLOYMENT ARRANGEMENT WITH ONE OR MORE PHYSICIAN ASSISTANTS Complete this section if you are a health care provider corporation and you are discontinuing the employment arrangement of a PA(s). Health care provider corporations must also complete section 2A1 with your organizational information. EFFECTIVE DATE PA'S MEDICARE	2 II				
Effective Date of Current Accreditation (mmlddlyyyy) Effective Date of Current Accreditation (mmlddlyyyy) Expiration of Current Accreditation (mmlddlyyy) Expiration of Current Accreditation (mmlddlyy) Expiration of Current Accreditation (mmlddlyy) Expiration of Current Accreditation (mmlddlyy) Expiration of Current Accreditation (mm		is not accredited (includ	tes exempt suppliers).		
EMPLOYER TERMINATING EMPLOYMENT ARRANGEMENT WITH ONE OR MORE PHYSICIAN ASSISTANTS Complete this section if you are a health care provider corporation and you are discontinuing the employment arrangement of a PA(s). Health care provider corporations must also complete section 2A1 with your organizational information. EFFECTIVE DATE PA'S MEDICARE	Name of Accrediting Organization				
EMPLOYER TERMINATING EMPLOYMENT ARRANGEMENT WITH ONE OR MORE PHYSICIAN ASSISTANTS Complete this section if you are a health care provider corporation and you are discontinuing the employment arrangement of a PA(s). Health care provider corporations must also complete section 2A1 with your organizational information. EFFECTIVE DATE PA'S MEDICARE	Effective Date of Current Accorditation	on (mm/dd/wwv)	Expiration of Current Accreditati	on (mm/dd/www)	
ASSISTANTS Complete this section if you are a health care provider corporation and you are discontinuing the employment arrangement of a PA(s). Health care provider corporations must also complete section 2A1 with your organizational information. EFFECTIVE DATE PA'S MEDICARE	Encoure bate of carrent Accreation	in (initiadalyyyy)	expiration of current Accreation	on (mindal JJJJ)	
	arrangement of a PA(s). Healt				oyment
	arrangement of a PA(s). Healt organizational information.	EFFECTIVE DATE	tions must also complete sect PA'S MEDICARE	tion 2A1 with your	oyment
	arrangement of a PA(s). Healt organizational information.	EFFECTIVE DATE	tions must also complete sect PA'S MEDICARE	tion 2A1 with your	oyment
	arrangement of a PA(s). Healt organizational information.	EFFECTIVE DATE	tions must also complete sect PA'S MEDICARE	tion 2A1 with your	oyment
	arrangement of a PA(s). Healt organizational information.	EFFECTIVE DATE	tions must also complete sect PA'S MEDICARE	tion 2A1 with your	oyment
	arrangement of a PA(s). Healt organizational information.	EFFECTIVE DATE	tions must also complete sect PA'S MEDICARE	tion 2A1 with your	oyment
	arrangement of a PA(s). Healt organizational information.	EFFECTIVE DATE	tions must also complete sect PA'S MEDICARE	tion 2A1 with your	byment
	arrangement of a PA(s). Healt organizational information.	EFFECTIVE DATE	tions must also complete sect PA'S MEDICARE	tion 2A1 with your	byment
	arrangement of a PA(s). Healt organizational information.	EFFECTIVE DATE	tions must also complete sect PA'S MEDICARE	tion 2A1 with your	byment
	arrangement of a PA(s). Healt organizational information.	EFFECTIVE DATE	tions must also complete sect PA'S MEDICARE	tion 2A1 with your	byment
	arrangement of a PA(s). Healt organizational information.	EFFECTIVE DATE	tions must also complete sect PA'S MEDICARE	tion 2A1 with your	byment
	arrangement of a PA(s). Healt organizational information.	EFFECTIVE DATE	tions must also complete sect PA'S MEDICARE	tion 2A1 with your	byment
	arrangement of a PA(s). Healt organizational information.	EFFECTIVE DATE	tions must also complete sect PA'S MEDICARE	tion 2A1 with your	byment
	arrangement of a PA(s). Healt organizational information.	EFFECTIVE DATE	tions must also complete sect PA'S MEDICARE	tion 2A1 with your	oyment
	arrangement of a PA(s). Healt organizational information.	EFFECTIVE DATE	tions must also complete sect PA'S MEDICARE	tion 2A1 with your	oyment
	arrangement of a PA(s). Healt organizational information.	EFFECTIVE DATE	tions must also complete sect PA'S MEDICARE	tion 2A1 with your	oyment
	arrangement of a PA(s). Healt organizational information.	EFFECTIVE DATE	tions must also complete sect PA'S MEDICARE	tion 2A1 with your	oyment
	arrangement of a PA(s). Healt organizational information.	EFFECTIVE DATE	tions must also complete sect PA'S MEDICARE	tion 2A1 with your	oyment
	arrangement of a PA(s). Healt organizational information.	EFFECTIVE DATE	tions must also complete sect PA'S MEDICARE	tion 2A1 with your	oyment
	arrangement of a PA(s). Healt organizational information.	EFFECTIVE DATE	tions must also complete sect PA'S MEDICARE	tion 2A1 with your	oyment
	arrangement of a PA(s). Healt organizational information.	EFFECTIVE DATE	tions must also complete sect PA'S MEDICARE	tion 2A1 with your	oyment
CM5-8558 @ex 02/0211 11	arrangement of a PA(s). Healt organizational information.	EFFECTIVE DATE	tions must also complete sect PA'S MEDICARE	tion 2A1 with your	





Section 3: Final Adverse Legal Actions

- A. Convictions
 - Within preceding 10 years
- B. Exclusions, Revocations and Suspensions
 - Current or past
- C. Final Adverse Legal Action History
 - If no adverse legal action, check "No"
 - If any, check "Yes", then list details in section C2 and attach final adverse legal action documentation and/or resolutions

re	is section captures information regarding final ac vocations and license suspensions. All applicable the nether any records were expunged or any appeal	inal adverse legal actio	
	DTE: To satisfy the reporting requirement, section tachments must be included.	3 must be filled out in	its entirety, and all applicable
	FEDERAL AND STATE CONVICTIONS (Convict IE PRECEDING 10 YEARS	ion as defined in 42 (C.F.R. Section 1001.2) WITHIN
1.	Any federal or state felony conviction(s) by the of the provider or supplier.	e provider, supplier, or a	any owner or managing employee
2.	Any crime, under Federal or State law, which r withheld, stay of adjudication, withholding of the court dismissed the case upon completion reduced to a misdemeanor.	judgment, or order of	deferral — regardless of whether
3.	Any misdemeanor conviction, under federal or under Medicare or a state health care program with the delivery of a health care item or servi	n, or (b) the abuse or ne	
4.	Any misdemeanor conviction, under federal or breach of fiduciary duty, or other financial mis item or service.		
5.	Any misdemeanor conviction, under federal or distribution, prescription, or dispensing of a co		ne unlawful manufacture,
6.	Any misdemeanor conviction, under federal or of any investigation into any criminal offence		
B.	EXCLUSIONS, REVOCATIONS OR SUSPENSIO	NS	
1.	Any current or past revocation, suspension, or disciplinary action.	voluntary surrender of	a medical license in lieu of furthe
2.	Any current or past revocation or suspension of	f accreditation.	
3.	Any current or past suspension or exclusion im Service's Office of Inspector General (OIG).	posed by the U.S. Depa	rtment of Health and Human
4.	Any current or past debarment from participat non-procurement program.	ion in any Federal Exec	utive Branch procurement or
5.	Any other current or past Federal Sanctions (A Monetary Penalties (CMP)).	penalty imposed by a f	ederal governing body (e.g. Civil
6.	Any Medicaid exclusion, enrollment suspension billing number.	n, payment suspension,	revocation, or termination of any
C.	FINAL ADVERSE LEGAL ACTION HISTORY		
1.	Has your organization, under any current or fo legal action listed above imposed against it?	ormer name or business	identity, ever had a final adverse
	○ YES – continue below ○ NO – skip to	section 4	
2.	If yes, report each final adverse legal action, w court/administrative body that imposed the ac		e federal or state agency or the
_	FINAL ADVERSE LEGAL ACTION	DATE	ACTION TAKEN BY
_			

CMS-8558 (Rev. 03/20)





- Instructions on reporting practice locations in this section
- Report all practice locations including
 - Ambulatory Surgical Centers
 - Hospital
 - Retirement or Assisted Living Community
 - Skilled Nursing Facility or Other Nursing Facility
 - Other health care facilities
 - Administrative Office when performing house calls, which could be home address

SECTION 4: PRACTICE LOCATION INFORMATION

INSTRUCTIONS

This section captures information about the physical location(s) where you currently provide health care services. If you operate a mobile facility or portable unit, provide the address for the "Base of Operations," as well as vehicle information and the geographic area serviced by these facilities or units.

MOBILE FACILITY AND/OR PORTABLE UNIT

A "mobile facility" is generally a mobile home, trailer, or other large vehicle that has been converted, equipped, and licensed to render health care services. These vehicles usually travel to local shopping centers or community centers to see and treat patients inside the vehicle.

A "portable unit" is when the supplier transports medical equipment to a fixed location (e.g., physician's office, nursing home) to render services to the patient.

The most common types of mobile facilities/portable units are mobile IDTFs, portable X-ray suppliers, portable mammography, and mobile clinics. Physicians and non-physician practitioners (e.g., nurse practitioners, physician assistants) who perform services at multiple locations (e.g., house calls, assisted living facilities) are not considered to be mobile facilities/portable units.

A. PRACTICE LOCATION INFORMATION

Complete this section for each of your practice locations where you render services to Medicare beneficiaries. This includes all locations you will disclose on claims forms for reimbursement. If you have and see patients at more than one private practice location or health care facility, **copy and complete this section for each location**.

All reported practice location addresses must be a specific street address as recorded by the United States Postal Service. Your practice location must be the physical location where you render services to Medicare beneficiaries. Your practice location address cannot be a Post Office (PLO) Box.

If you render services in a hospital, retirement or assisted living community, and/or other health care facilities, furnish the name, address and telephone number for those facilities.

If you only render services in patients' homes (house calls only), you may supply your home address in this section if you do not have a separate office. In section 4D3 explain that this address is for administrative purposes only and that all services are rendered in patients' homes. You must then also complete section 4D1 as appropriate.

Only report those practice locations that are within the jurisdiction of the designated MAC to which you will be submitting this application. If you have to report practice locations outside the jurisdiction of the designated MAC to which you are submitting this application you must submit a separate CMS-8558 Enrollment Application to the MAC that has jurisdiction for those locations. If you are enrolling for the first time, or if you are adding a new practice location, the date you provide should be the date you saw your first Medicare patient at this location.

CMS-855B (Rev. 03/202





- A: Practice location information
 - Copy and complete section for each practice location where services are rendered
 - List all NPIs and PTANs associated
 - Indicate primary practice location
 - If add or remove, furnish effective date
 - Add new location, supply date first saw Medicare patient

A. PRACTICE LOCATION INFORM	ATION (Conti	nued)		
If you are changing information ab location information, check the app in this section.				
Change Add Remov	re Effec	tive Date (mm/dd/yyy	y):	_
Practice Location Name ("Doing Business As	s" Name, if applica	ble)		
Practice Location Street Address Line 1 (Stre				
Practice Location Street Address Line 1 (Stre	et Name and Num	ber – NOT a P.O. Box)		
Practice Location Street Address Line 2 (Suit	te, Room, Apt. #, et	tc.)		
City/Town		State		ZIP Code + 4
Telephone Number (if applicable)	Fax Number (if a	applicable)	E-mail Address	if applicable)
Medicare Identification Number for this loc	ation – PTAN (if iss	ued) National Provider Id	entifier (NPI)	
Is this your primary practice location? O Yes O No	Date you saw or w	rill see your first Medicare p	patient at this prac	tice location (mm/dd/yyyy)
s your private practice location rep	orted above to	cated in a:		
Ambulatory Surgical Center				
Group Practice Office/Clinic				
Home/Business Office for Admin		nly		
Hospital or Hospital Department				
Indian Health Services (IHS) or Tr	ibal Facility Cor	mmunity		
-				
Skilled Nursing Facility or Other		,		
Skilled Nursing Facility or Other Other Health Care Facility (Speci	fy):	,		
Skilled Nursing Facility or Other Other Health Care Facility (Speci	fy):	,		
Skilled Nursing Facility or Other Other Health Care Facility (Speci CUA Number for this location (if applicable	fy):)			
Skilled Nursing Facility or Other Other Health Care Facility (Speci CUA Number for this location (if applicable Attach a copy of the most current CLIA cert	fy):) ifications for each	practice location(s) reporte	d on this application	on.
Skilled Nursing Facility or Other Other Health Care Facility (Speci CUA Number for this location (if applicable Attach a copy of the most current CLIA cert	fy):) ifications for each	practice location(s) reporte	d on this application	on.
Skilled Nursing Facility or Other Other Health Care Facility (Speci CLIA Number for this location (<i>if applicable</i> Attach a copy of the most current CLIA cert FDA/Radiology (Mammography) Certification	fy):) ifications for each in Number for this	practice location(s) reporte location (<i>if issued</i>)		
Skilled Nursing Facility or Other Other Health Care Facility (Speci CLIA Number for this location (<i>if applicable</i> Attach a copy of the most current CLIA cert FDA/Radiology (Mammography) Certification	fy):) ifications for each in Number for this	practice location(s) reporte location (<i>if issued</i>)		
Skilled Nursing Facility or Other Other Health Care Facility (Speci CLIA Number for this location (<i>if applicable</i> Attach a copy of the most current CLIA cert FDA/Radiology (Mammography) Certification	fy):) ifications for each in Number for this	practice location(s) reporte location (<i>if issued</i>)		
Skilled Nursing Facility or Other Other Health Care Facility (Speci CLIA Number for this location (<i>if applicable</i> Attach a copy of the most current CLIA cert FDA/Radiology (Mammography) Certification	fy):) ifications for each in Number for this	practice location(s) reporte location (<i>if issued</i>)		
Skilled Nursing Facility or Other Other Health Care Facility (Speci CLIA Number for this location (<i>if applicable</i> Attach a copy of the most current CLIA cert FDA/Radiology (Mammography) Certification	fy):) ifications for each in Number for this	practice location(s) reporte location (<i>if issued</i>)		
Skilled Nursing Facility or Other Other Health Care Facility (Speci CLIA Number for this location (<i>if applicable</i> Attach a copy of the most current CLIA cert FDA/Radiology (Mammography) Certification	fy):) ifications for each in Number for this	practice location(s) reporte location (<i>if issued</i>)		
Skilled Nursing Facility or Other Other Health Care Facility (Speci CLIA Number for this location (<i>if applicable</i> Attach a copy of the most current CLIA cert FDA/Radiology (Mammography) Certification	fy):) ifications for each in Number for this	practice location(s) reporte location (<i>if issued</i>)		
Skilled Nursing Facility or Other Other Health Care Facility (Speci CLIA Number for this location (<i>if applicable</i> Attach a copy of the most current CLIA cert FDA/Radiology (Mammography) Certification	fy):) ifications for each in Number for this	practice location(s) reporte location (<i>if issued</i>)		
Skilled Nursing Facility or Other Other Health Care Facility (Speci CLIA Number for this location (<i>if applicable</i> Attach a copy of the most current CLIA cert FDA/Radiology (Mammography) Certification	fy):) ifications for each in Number for this	practice location(s) reporte location (<i>if issued</i>)		
Skilled Nursing Facility or Other Other Health Care Facility (Speci CLIA Number for this location (<i>if applicable</i> Attach a copy of the most current CLIA cert FDA/Radiology (Mammography) Certification	fy):) ifications for each in Number for this	practice location(s) reporte location (<i>if issued</i>)		
Skilled Nursing Facility or Other Other Health Care Facility (Speci CLIA Number for this location (<i>if applicable</i> Attach a copy of the most current CLIA cert FDA/Radiology (Mammography) Certification	fy):) ifications for each in Number for this	practice location(s) reporte location (<i>if issued</i>)		
Skilled Nursing Facility or Other Other Health Care Facility (Speci CLIA Number for this location (<i>if applicable</i> Attach a copy of the most current CLIA cert FDA/Radiology (Mammography) Certification	fy):) ifications for each in Number for this	practice location(s) reporte location (<i>if issued</i>)		
Chtf-8558 (Rev. 032021)	fy):) ifications for each in Number for this	practice location(s) reporte location (<i>if issued</i>)		





- B. Remittance notices/ special payments
 - Check the appropriate "special payments" box and follow instructions
 - If change, furnish effective date and special payment address
- C. Medicare Beneficiary Medical Records Storage Address
 - Check box if stored at practice location
 - Paper Storage
 - Address cannot be P.O. Box/Drop Box
 - Electronic Storage
 - Example: EPIC
 - If add or remove, furnish effective date

SECTION 4: PRACTICE LOCATIO	N INFORMATION (Continued	d)
B. REMITTANCE NOTICES/SPECIAL PAYM	ENTS MAILING ADDRESS	
Furnish an address where remittance no the practice location(s) reported in section business is reported in section 4A, payme	on 4A. Please note that payments	will be made in your name or, if a
Medicare will issue all routine payments EFT, the special payments address below notices, non-routine special payments) sl	should indicate where all other p	
Check here if your Remittance Notice Address in section 4A above and skip		d to your Primary Practice Location
Check here if your Remittance Notice section 2A3 and skip this section.	/Special Payments should be maile	d to your Correspondence Address ir
If you are reporting a change to your Re below and furnish the effective date.	emittance Notice/Special Payments	Mailing Address, check the box
Change Effective Date (mm/d	(d/yyyy):	
Special Payments Address Line 1 (P.O. Box or Stree	et Name and Number)	
Special Payments Address Line 2 (Suite, Room, Ap	ot. #, etc.)	
City/Town	State	ZIP Code + 4
City/Iown	State	ZIF Code + 4
Address shown in section 4A complete th includes the records for both current and Post office boxes and drop boxes are no records are maintained. The records mus	his section with the name and add d former Medicare beneficiaries. It acceptable as a physical address st be your records and not the reco	where Medicare beneficiaries' ords of another practitioner. For
Address shown in section 4A complete ti includes the records for both current an Post office boxes and drop boxes are no records are maintained. The records mus IDTFs and mobile facilities/portable units if all records are stored at the Practice L section. Records are stored at the Practice Loc If you are adding or removing a storage date.	his section with the name and add d former Medicare beneficiaries. It acceptable as a physical address st be your records and not the records s, the patients' medical records mu ocation reported in section 4A, che cation reported in section 4A.	Iress of the storage location. This where Medicare beneficiaries' ords of another practitioner. For ist be undler the supplier's control. eck the box below and skip this
Address shown in section 4A complete ti includes the records for both current an Post office boxes and drop boxes are no records are maintained. The records mus IDTFs and mobile facilities/portable units if all records are stored at the Practice Lo exciton. Records are stored at the Practice Lo (if you are adding or removing a storage date. Add Remove Effective I 1. Paper Storage	his section with the name and add d former Medicare beneficiaries. It acceptable as a physical address st be your records and not the records to the patients' medical records mu coation reported in section 4A, che cation reported in section 4A.	Iress of the storage location. This where Medicare beneficiaries' ords of another practitioner. For ist be undler the supplier's control. eck the box below and skip this
Address shown in section 4A complete ti includes the records for both current an Post office boxes and drop boxes are no records are maintained. The records mus IDTFs and mobile facilities/portable units if all records are stored at the Practice Lo exciton. Records are stored at the Practice Lo tif you are adding or removing a storage date. Add Remove Effective I 1. Paper Storage	his section with the name and add d former Medicare beneficiaries. It acceptable as a physical address st be your records and not the records to the patients' medical records mu coation reported in section 4A, che cation reported in section 4A.	Iress of the storage location. This where Medicare beneficiaries' ords of another practitioner. For ist be undler the supplier's control. eck the box below and skip this
Address shown in section 4A complete ti includes the records for both current an Post office boxes and drop boxes are no records are maintained. The records mus IDT's and mobile facilities/portable units if all records are stored at the Practice Los exciton. Records are stored at the Practice Loc (if you are adding or removing a storage date. Add Remove Effective I 1. Paper Storage Name of Storage Facility	his section with the name and add of former Medicare beneficiaries. It acceptable as a physical address st be your records and not the records so the patient's medical records mu ocation reported in section 4A, che cation reported in section 4A. I location, check the applicable box Date (mmiddlyyyy):	Iress of the storage location. This where Medicare beneficiaries' ords of another practitioner. For ist be undler the supplier's control. eck the box below and skip this
Address shown in section 4A complete ti includes the records for both current an Post office boxes and drop boxes are no records are maintained. The records mus IDTFs and mobile facilities/portable units if all records are stored at the Practice Lis exction. Records are stored at the Practice Loc If you are adding or removing a storage date. Add Remove Effective I 1. Paper Storage Name of Storage Facility	his section with the name and add d former Medicare beneficiaries. It acceptable as a physical address st be your records and not the records st, the patient's medical records mu ocation reported in section 4A, chr action reported in section 4A. I location, check the applicable box Date (mm/dd/yyyy):	Iress of the storage location. This where Medicare beneficiaries' ords of another practitioner. For ist be undler the supplier's control. eck the box below and skip this
Address shown in section 4A complete ti includes the records for both current an Post office boxes and drop boxes are no records are maintained. The records mus IDT's and mobile facilities/portable units if all records are stored at the Practice Loc lif you are adding or removing a storage date. Add Remove Effective I 1. Paper Storage Name of Storage Facility Storage Facility Address Line 1 (Street Name and I Storage Facility Address Line 2 (Suite, Room, Apt.	his section with the name and add d former Medicare beneficiaries. It acceptable as a physical address st be your records and not the records st, the patient's medical records mu ocation reported in section 4A, chr action reported in section 4A. I location, check the applicable box Date (mm/dd/yyyy):	Iress of the storage location. This where Medicare beneficiaries' ords of another practitioner. For ist be undler the supplier's control. eck the box below and skip this
Address shown in section 4A complete ti includes the records for both current an Post office boxes and drop boxes are no records are maintained. The records mus IDTFs and mobile facilities/portable units if all records are stored at the Practice Los esction. Records are stored at the Practice Los lif you are adding or removing a storage date. Add Remove Effective I 1. Paper Storage Name of Storage Facility Storage Facility Address Line 1 (Street Name and I Storage Facility Address Line 2 (Suite, Room, Apt. City/Town 2. Electronic Storage	his section with the name and add of ormer Medicare beneficiaries. It acceptable as a physical address is st be your records and not the records st, the patient's medical records mu ocation reported in section 4A, che cation reported in section 4A. It location, check the applicable box Date (mmlddlyyyy):	Iress of the storage location. This where Medicare beneficiaries' ords of another practitioner. For site be under the supplier's control. eck the box below and skip this k below and furnish the effective
Address shown in section 4A complete ti includes the records for both current an Post office boxes and drop boxes are no records are maintained. The records mus IDTFs and mobile facilitiesportable units if all records are stored at the Practice Loc mecords are stored at the Practice Loc if you are adding or removing a storage date. Add Remove Effective I Name of Storage Facility Storage Facility Address Line 1 (Street Name and I Storage Facility Address Line 2 (Suite, Room, Apt.	his section with the name and add of ormer Medicare beneficiaries. It acceptable as a physical address is st be your records and not the records st, the patient's medical records mu ocation reported in section 4A, che cation reported in section 4A. el location, check the applicable box Date (mm/dd/yyyy):	Iress of the storage location. This where Medicare beneficiaries' ords of another practitioner. For site be under the supplier's control. eck the box below and skip this k below and furnish the effective



D. Rendering Services in Patients' Homes

- 1. Initial Reporting and/or Additions
 - Indicate entire state or city/town, county and/or zip codes
- 2. Deletions
 - Indicate areas deleting from existing enrollment
- 3. Comments/Special Circumstances
 - Explain any unique circumstances concerning your practice location or the method by which you render health care services (e.g., house calls only)

SECTION 4: PRACTICE LOCATION INFORMATION (Continued)

D. RENDERING SERVICES IN PATIENTS' HOMES

List the city/town, county, state/territory, or ZIP code for all locations where you render health care services in patients' homes or, if previously reported, where you no longer ender health care services in patients' homes. If you provide health care services in more than one state/territory and those states/territories are serviced by different MACs, complete a separate CMS-4858 enrollment application for each MACS jurisdiction.

1. Initial Reporting and/or Additions

If you are reporting or adding an entire state/territory, check the box below and specify the state/territory.

If services are only provided in selected cities/towns or counties, provide the locations below. Only list ZIP codes if you are not servicing the entire city/town or county.

CITY/TOWN	COUNTY	STATE/ TERRITORY	ZIP CODE
2. Deletions			
If you are deleting an entire state/territor	y, check the box below and sp	ecify the state/territory.	
Entire State/Territory of			
If services are no longer provided in selec	ted cities/towns or counties in	ovide the locations below	only list 7

If services are no longer provided in selected cities/towns or counties, provide the locations below. Only list ZIF codes if you are not deleting service in the entire city/town or county.

CITY/TOWN	COUNTY	STATE/ TERRITORY	ZIP CODE

3. Comments/Special Circumstances

Explain any unique circumstances concerning your practice location(s) or the method by which you render health care services (e.g., practice on certain days of the week).

-855B (Rev. 03/2021)





- E. Base of Operation Address for Mobile or Portable Suppliers
 - Check box if address is the same as the practice location, otherwise furnish address of business office or dispatcher/scheduler
 - If add or remove, furnish effective date
- F. Vehicle Information
 - If add or remove, furnish effective date

. Base of Operations Address for M cheduler) he base of operations is the locatio quipment is stored, and when appli	n from where	personnel are dispato	hed, where	mobile/portable
NOTE: When necessary to report mo base of operations.	re than one b	ase of operations, cop	y and compl	ete this section for each
f you are changing information abo iffective date, and complete the app Change Add Remove Check here and skip to section 4F	ropriate field Effec	ls in this section tive Date (mm/dd/yyy)	v):	
listed in section 4A.				
Base of Operations Street Address Line 1 (Stre	et Name and Nu	imber)		
Base of Operations Street Address Line 2 (Sui	te, Room, etc.)			
City/Town		State		ZIP Code + 4
Telephone Number (if applicable)	Fax Number (if a	applicable)	E-mail Addre	ss (if applicable)
he following vehicle information be ransport medical equipment (e.g., v uch as a doctor's office) or ambulan ection as needed. For each vehicle, submit a copy of al f you are adding or removing inform	low. Do not p when the equi ce vehicles. If I health care in nation, check	provide information al pment is transported more than four vehicl related permits/license	bout vehicles in a van but les are used, es/registratio	that are used only to is used in a fixed setting copy and complete this
f the mobile health care services are the following vehicle information be ransport medical equipment (e.g., u uch as a doctor's office) or ambulan ection as needed. For each vehicle, submit a copy of al f you are adding or removing inforn he appropriate fields in this section. CHECK ONE FOR EACH VEHICLE	low. Do not p hen the equi ce vehicles. If I health care i nation, check	provide information al pment is transported more than four vehicl related permits/license	bout vehicles in a van but les are used, es/registration irnish the eff	that are used only to is used in a fixed setting copy and complete this
he following vehicle information be ransport medical equipment (e.g., v uch as a doctor's office) or ambulan cection as needed. "or each vehicle, submit a copy of al f you are adding or removing inforr he appropriate fields in this section.	low. Do not p hen the equi ce vehicles. If I health care i nation, check	vovide information al pment is transported more than four vehicl related permits/licens the applicable box, fu YPE OF VEHICLE	bout vehicles in a van but les are used, es/registration irnish the eff	that are used only to is used in a fixed setting copy and complete this ons. ective date, and complet VEHICLE
he following vehicle information be ransport medical equipment (e.g., v uch as a doctor's office) or ambulan ection as needed. "or each vehicle, submit a copy of al f you are adding or removing inform he appropriate fields in this section. CHECK ONE FOR EACH VEHICLE	low. Do not p hen the equi ce vehicles. If I health care i nation, check	vovide information al pment is transported more than four vehicl related permits/licens the applicable box, fu YPE OF VEHICLE	bout vehicles in a van but les are used, es/registration irnish the eff	that are used only to is used in a fixed setting copy and complete this ons. ective date, and complet VEHICLE
he following vehicle information be ransport medical equipment (e.g., v uch as a doctor's office) or ambulan ection as needed. For each vehicle, submit a copy of al f you are adding or removing inforr he appropriate fields in this section. CHECK ONE FOR EACH VEHICLE O ADD O REMOVE	low. Do not p hen the equi ce vehicles. If I health care i nation, check	vovide information al pment is transported more than four vehicl related permits/licens the applicable box, fu YPE OF VEHICLE	bout vehicles in a van but les are used, es/registration irnish the eff	that are used only to is used in a fixed setting copy and complete this ons. ective date, and complet VEHICLE
he following vehicle information be ransport medical equipment (e.g., v uch as a doctor's office) or ambulan ection as needed. or each vehicle, submit a copy of al f you are adding or removing inform he appropriate fields in this section. CHECK ONE FOR EACH VEHICLE O ADD O REMOVE Effective Date (mm/dd/yyyy):	low. Do not p hen the equi ce vehicles. If I health care i nation, check	vovide information al pment is transported more than four vehicl related permits/licens the applicable box, fu YPE OF VEHICLE	bout vehicles in a van but les are used, es/registration irnish the eff	that are used only to is used in a fixed setting copy and complete this ons. ective date, and complet VEHICLE
he following vehicle information be ransport medical equipment (e.g., v uch as a doctor's office) or ambulan ection as needed. or each vehicle, submit a copy of al f you are adding or removing inforr he appropriate fields in this section. CHECK ONE FOR EACH VEHICLE O ADD O REMOVE Effective Date (mml/dd/yyyy): O ADD O REMOVE	low. Do not p hen the equi ce vehicles. If I health care i nation, check	vovide information al pment is transported more than four vehicl related permits/licens the applicable box, fu YPE OF VEHICLE	bout vehicles in a van but les are used, es/registration irnish the eff	that are used only to is used in a fixed setting copy and complete this ons. ective date, and complet VEHICLE
he following vehicle information be ransport medical equipment (e.g., v uch as a doctor's office) or ambulan iection as needed. f you are adding or removing inforr he appropriate fields in this section. CHECK ONE FOR EACH VEHICLE ADD O REMOVE Effective Date (mml/dd/yyyy): CADD O REMOVE Effective Date (mml/dd/yyyy):	low. Do not p hen the equi ce vehicles. If I health care i nation, check	vovide information al pment is transported more than four vehicl related permits/licens the applicable box, fu YPE OF VEHICLE	bout vehicles in a van but les are used, es/registration irnish the eff	that are used only to is used in a fixed setting copy and complete this ons. ective date, and complet VEHICLE
he following vehicle information be ransport medical equipment (e.g., v uch as a doctor's office) or ambulan ection as needed. or each vehicle, submit a copy of al f you are adding or removing inform he appropriate fields in this section. CHECK ONE FOR EACH VEHICLE O ADD O REMOVE Effective Date (mml/dd/yyyy): O ADD O REMOVE Effective Date (mml/dd/yyyy):	low. Do not p hen the equi ce vehicles. If I health care i nation, check	vovide information al pment is transported more than four vehicl related permits/licens the applicable box, fu YPE OF VEHICLE	bout vehicles in a van but les are used, es/registration irnish the eff	that are used only to is used in a fixed setting copy and complete this ons. ective date, and complet VEHICLE
he following vehicle information be ransport medical equipment (e.g., v uch as a doctor's office) or ambulan rection as needed. f you are adding or removing inforr he appropriate fields in this section. CHECK ONE FOR EACH VEHICLE ADD O REMOVE Effective Date (mml/dd/yyyy): ADD O REMOVE Effective Date (mml/dd/yyyy):	low. Do not p hen the equi ce vehicles. If I health care i nation, check	vovide information al pment is transported more than four vehicl related permits/licens the applicable box, fu YPE OF VEHICLE	bout vehicles in a van but les are used, es/registration irnish the eff	that are used only to is used in a fixed setting copy and complete this ons. ective date, and complet VEHICLE
he following vehicle information be ransport medical equipment (e.g., v uch as a doctor's office) or ambulan iection as needed. f you are adding or removing inforr he appropriate fields in this section. CHECK ONE FOR EACH VEHICLE O ADD O REMOVE Effective Date (mml/dd/yyyy): O ADD O REMOVE Effective Date (mml/dd/yyyy): CHECK ONE FOR EACH VEHICLE Effective Date (mml/dd/yyyy): O ADD O REMOVE Effective Date (mml/dd/yyy):	low. Do not p hen the equi ce vehicles. If I health care i nation, check	vovide information al pment is transported more than four vehicl related permits/licens the applicable box, fu YPE OF VEHICLE	bout vehicles in a van but les are used, es/registration irnish the eff	that are used only to is used in a fixed setting copy and complete this ons. ective date, and complet VEHICLE
he following vehicle information be ransport medical equipment (e.g., v uch as a doctor's office) or ambulan iection as needed. f you are adding or removing inforr he appropriate fields in this section. CHECK ONE FOR EACH VEHICLE O ADD O REMOVE Effective Date (mml/dd/yyyy): O ADD O REMOVE Effective Date (mml/dd/yyyy): CHECK ONE FOR EACH VEHICLE Effective Date (mml/dd/yyyy): O ADD O REMOVE Effective Date (mml/dd/yyy):	low. Do not p hen the equi ce vehicles. If I health care i nation, check	vovide information al pment is transported more than four vehicl related permits/licens the applicable box, fu YPE OF VEHICLE	bout vehicles in a van but les are used, es/registration irnish the eff	that are used only to is used in a fixed setting copy and complete this ons. ective date, and complet VEHICLE





- G. Geographic Location for Mobile or Portable Suppliers
 - 1. Initial Reporting and/or Additional
 - Indicate entire state or city/town, county and/or ZIP codes
 - 2. Deletions
 - Indicate areas deleting from existing enrollment

SECTION 4: PRACTICE LOCATION	ON INFORMATION (Conti	nued)	
G. Geographic Location for Mobile OR Renders Services Provide the city/town, county, state/ter services are rendered.			
NOTE: If you provide mobile or portabl territories are serviced by different MA MAC's jurisdiction.			
 Initial Reporting and/or Additions If you are reporting or adding an entir Entire State/Territory of 	e state/territory, check the box	below and specify the state	/territory.
If services are only provided in selected codes if you are not servicing the entir		de the locations below. Onl	y list ZIP
CITY/TOWN	COUNTY	STATE/ TERRITORY	ZIP CODE
2. Deletions If you are deleting an entire state/terri Entire State/Territory of If services are no longer provided in se codes if you are not deleting service in	lected cities/towns or counties,	provide the locations below	v. Only list ZIP
CITY/TOWN	COUNTY	STATE/ TERRITORY	ZIP CODE





Section 5: Ownership Interest and/or Managing Control Information (Organizations)

- Instructions on organizations to report in this section
- Organizational Flowchart/Diagram
- Individuals report in Section 6

(ORGANIZATIONS)	
	inizations in this section. Individuals must be reported in section 6.
ndirect) ownership into n Section 2, as well as i organization. For exam www.cms.hhs.gov/Med	with information about all organizations that have 5 percent or more (direct or rest of, any partnership interest in, and/or managing control of, the supplier identified information on any adverse legal actions that have been imposed against that pies of organizations that should be reported here, with our Web site: <u>issareProviderSupEnrol</u>]. If there is more than one organization that should be pieter this section for each.
NOTE: It is not necessar	y for the organization reported in 2A1 to report itself in this section.
	nit an organizational structure diagram/flowchart identifying all the entities listed in tionships with the supplier and each other.
	MANAGING CONTROL (ORGANIZATIONS)
day operations of the s	exercises operational or managerial control over the supplier, or conducts the day-to- upplier, is a managing organization and must be reported. The organization need not rest in the supplier in order to qualify as a managing organization.
Report the entity under	r the role of "managing control" if, for instance, an entity:
	bility for the performance of your organization AND
b. is capable of change improve performance	ging the leadership, allocation of resources, or other processes of your organization to nce.
	port any managing relationship with a management services organization under ier to furnish management services for the business.
and groups that primar	iniversity-based health systems, hospital outpatient departments, medical foundations, ily treat enrollees of group model HMOs should review this definition of managing carefully to determine if it applies
	SPECIAL TYPES OF ORGANIZATIONS
responsible for Medicar government or Indian t letterhead of the respo the government or trib any outstanding debt o government or tribal or tribal organization to t	rganizations ty, city or other level of government, or an Indian tribe, will be legally and financially te payments received (including any potential overpayments), the name of that nisble government (e.g., government agency) or tribal organization that attests that al organization will be legally and financially responsible in the event that there is wed to CMS. This letter must be signed by an appointed or elected official of the rganization who has the authority to legally and financially bind the government or he laws, regulations, and program instructions of the Medicare program. and Religious Organizations
Many non-profit organ a board of trustees or o body should be reporte	izations are charitable or religious in nature, and are operated and/or managed by ther governing body. The actual name of the board of trustees or other governing d in this section. While the organization should be listed in section 5, individual board ed in section 6. Each non-profit organization should submit a copy of a SOI(c)(3)





Section 5: Ownership Interest and/or Managing Control Information (Organizations)

- A. Organization Identifying Information
 - Check the box "not applicable"
 - Complete entire section for each organization
 - Five percent or more ownership
 - Managing control
 - Partnership interest
 - If add or remove, furnish effective date

NOTE. All organizations that comp	olete this section	must also complete se	ection 5B.	
All organizations that have any of	the following m	ust be reported in sec	tion 5:	
5 percent or more ownership of	f the supplier,			
 Managing control of the suppli 				
 A partnership interest in the su A management services organiz 				
the business Owning/Managing organizations a	are generally one	of the following type		
 Corporations (including non-pro 			cs.	
 Partnerships and Limited Partner 	erships (as indicat	ted above)		
 Limited Liability Companies 				
 Charitable and/or Religious org. 				
 Governmental and/or Tribal org 	anizations			
A. ORGANIZATION WITH OWNERS	HIP INTEREST AN	ID/OR MANAGING CO	NTROL-IDEN	TIFICATION
Not Applicable				
If you are changing information al for this organization, check the ap in this section.				
Change Add Remo				
Check all that apply:		ive Date (mm/dd/yyyy) ner 🗌 Managing C		
Check all that apply: 5 Percent or More Ownership In Legal Business Name as Reported to the In	iterest 🗌 Part	ner 🗌 Managing C		
Check all that apply:	iterest 🗌 Part	ner 🗌 Managing C		
Check all that apply: 5 Percent or More Ownership In Legal Business Name as Reported to the In	iterest Part	ner 🗌 Managing C		
Check all that apply: 5 Percent or More Ownership In Legal Business Name as Reported to the In "Doing Business As" Name (if applicable)	iterest Part	ner 🗌 Managing C		
Check all that apply: S Percent or More Ownership In Legal Business Name as Reported to the In "Doing Business As" Name (if applicable) Address Line 1 (Street Name and Number)	iterest Part	ner 🗌 Managing C		ZIP Code + 4
Check all that apply: S Percent or More Ownership In Legal Business Name as Reported to the In "Doing Business As" Name (<i>if applicable</i>) Address Line 1 (Street Name and Number) Address Line 2 (Suite, Room, etc.)	iterest Part	ner Managing C ce		
Check all that apply: S Percent or More Ownership In Legal Business Name as Reported to the In "Doing Business As" Name (if applicable) Address Line 1 (Street Name and Number) Address Line 2 (Suite, Room, etc.) City/Town	terest Part Iternal Revenue Servi	ner Managing C ce	E-mail Address (a	f applicable) ication Number for this
Check all that apply: S Percent or More Ownership In Legal Business Name as Reported to the In "Doing Business As" Name (if applicable) Address Line 1 (Street Name and Number) Address Line 2 (Suite, Room, etc.) Cityflown Telephone Number (if applicable)	terest Part ternal Revenue Servi Fax Number (if a) Tax Identification	ner Managing C ce State pplicable)	E-mail Address (Medicare Identif Iocation - PTAN	f applicable) ication Number for this (if issued)
Check all that apply: Check all that apply: S Percent or More Ownership In Legal Business Name as Reported to the In "Doing Business As" Name (if applicable) Address Line 2 (Suite, Room, etc.) Cityflown Telephone Number (if applicable) National Provider Identifier (NPI) What is the effective date this owner acqu	tterest Part Iternal Revenue Servi Fax Number (/f aj Tax Identification aired ownership of th	ner Managing C ce State splicable) Number (Required) e supplier identified in sect	E-mail Address (Medicare Identified location – PTAN	f applicable) ication Number for this (if issued) plication?





Section 5: Ownership Interest and/or Managing Control Information (Organizations)

- B. Final Adverse Legal Action History
 - If no adverse legal action, check "No"
 - If any, check "Yes", then list details in section B2 and attach final adverse legal action documentation and/or resolutions

B. FINAL ADVERSE LEGAL ACTION HISTORY		
Complete this section for the organization reported regarding what to report, please refer to section 3 (If you need additional information
NOTE: If reporting more than one organization, cop reported.	y and complete sectio	ns 5A and 5B for each organizatio
 Has this organization in section 5A above, under had a final adverse legal action listed in section 		
○ YES - continue below ○ NO - skip to see		
If yes, report each final adverse legal action, wh court/administrative body that imposed the acti	on.	
NOTE: To satisfy the reporting requirement, section attachments must be included.	5B2 must be filled out	t in its entirety, and all applicable
FINAL ADVERSE LEGAL ACTION	DATE	ACTION TAKEN BY







Section 6: Ownership Interest and/or Managing Control Information (Individuals)

- Instructions on individuals to report in this section
- Organizations report in Section 5

SECTION 6: OWNERSHIP INTEREST AND/OR MANAGING CONTROL INFORMATION (INDIVIDUALS)

NOTE: Only report individuals in this section. Organizations must be reported in section 5.

NOTE: A supplier MUST have at least ONE organizational or individual owner, ONE managing employee and ONE Authorized Official. In addition, all Authorized Officials and/or Delegated Officials must complete this section, as well as the individuals listed below.

The following individuals must be reported in section 6A:

All persons who have a 5 percent or greater direct or indirect ownership interest in the supplier (For more
information on "direct" and "indirect" owners, go to www.cms.hhs.gov/MedicareProviderSupEnroll.);

- If (and only if) the supplier is a corporation (whether for-profit or non-profit), all officers and directors of the supplier;
- All managing employees of the supplier;
- All individuals with a partnership interest in the supplier, regardless of the percentage of ownership the

partner has; and • Authorized and delegated officials. All Authorized Officials must identify one other relationship of 5% or greater direct/indirect owner, Partner or Director/Officer. All Delegated Officials must identify one

other relationship but can select managing employee as other relationship. NOTE: If you need additional information regarding who to report, please refer to section 15 of this application.

Example: A supplier is 100 percent owned by Company C, which itself is 100 percent owned by Individual D. Assume that Company C is reported in section 5A as an owner of the supplier. Assume further that Individual D, as an indirect owner of the supplier, is reported in section 6A. Based on this example, the supplier would check the "5 percent or Greater Direct/Indirect Owner" box in section 6A.

NOTE: All partners within a partnership must be reported on this application. This applies to both "General" and "Limited" partnerships. For instance, if a limited partnership has several limited partners and each of them only has a 1 percent interest in the supplie, each limited partner must be reported on this application, even though each owns less than 5 percent. The 5 percent threshold primarily applies to corporations and other organizations that ere not partnerships.

Non-Profit, Charitable or Religious Organizations: If you are a non-profit charitable or religious organization that has no organizational or individual owners (only board members, directors or managers), you should complete this section and submit a 501(2)(3) document verifying non-profit status with your application.

For purposes of this application, the terms "officer," "director," and "managing employee" are defined as follows:

Officer is any person whose position is listed as being that of an officer in the supplier's "articles of
incorporation" or "corporate bylaws," or anyone who is appointed by the board of directors as an officer in
accordance with the supplier's corporate bylaws.

Director is a member of the supplier's "board of directors." It does not necessarily include a person who
may have the word "director" in his/her job title (e.g., departmental director, director of operations).
Moreover, where a supplier has a governing body that does not use the term "board of directors," the
members of that governing body will still be considered "directors." Thus, if the supplier has a governing
body titled "board of trustees" (as opposed to "board of directors"), the individual trustees are considered
"directors" for Medicare enrollment purposes.

 Managing Employee means a general manager, business manager, administrator, director, or other individual who exercises operational or managerial control over, or who directly or indirectly conducts, the day-to-day operations of the supplier, either under contract or through some other arrangement, regardless of whether the individual is a W-2 employee of the supplier.

NOTE: If a governmental or tribal organization will be legally and financially responsible for Medicare payments received (per the instructions for Governmental/Tribal Organizations in section 5), the supplier is only required to report its managing employees in section 6. Owners, partners, officers, and directors do not need to be reported, except those who are listed as authorized or delegated officials on this application. Any information on final adverse actions that have been imposed against the individuals reported in section 6A must be furnished. If there is more than one individual, copy and complete this section for each individual.

CMS-855B (Rev. 03/2021)





Section 6: Ownership Interest and/or Managing Control Information (Individuals)

- A. Individuals Identifying Information
 - Complete entire section for each individual
 - Five percent or more ownership
 - Managing control
 - Partnership interest
 - Director/Officer
 - Relationship to provider (select all that apply)
 - If add or remove, furnish effective date

(INDIVIDUALS) (Con	ntinued)			
A. INDIVIDUALS WITH INFORMATION	OWNERSHIP INTEREST	AND/OR MANAGI	NG CONTROL—II	DENTIFICATION
	rmation about your curre the applicable box, furni			
Change 🗌 Add	Remove Effecti	ve Date (mm/dd/yyyy	<i>)</i> :	
individual's information Numbers (ITINs) to foreig	, and social security numb as listed with the Social S gn nationals and others w n a Social Security Numbe ection, if applicable.	ecurity Administration who have federal tax	on. IRS issues Indivi reporting or filing	dual Tax Identificatio requirements and
First Name	Middle Initial	Last Name		Jr., Sr.,M.D., etc.
Title	I	1	Date of	Birth <i>(mmlddl</i> yyyy)
Social Security Number (SSN) of	or Individual Tax Identification N	umber (ITIN)		
Delegated Official Partner			g Employee	
Partner What is the effective dat application? (mm/dd/yyy	te this individual acquired	vnership of the supp	lier identified in se	
Partner What is the effective dat application? (mm/dd/yyy What is the effective dat	y) te this individual acquired /dd/yyyy)	vnership of the supp	lier identified in se	
Partner What is the effective dat application? (mm/dd/yyy What is the effective dat of this application? (mm	y) te this individual acquired /dd/yyyy)	vnership of the supp	lier identified in se	
Partner What is the effective dat application? (mm/dd/yyy What is the effective dat of this application? (mm	y) te this individual acquired /dd/yyyy)	vnership of the supp	lier identified in se	
Partner What is the effective dat application? (mm/dd/yyy What is the effective dat of this application? (mm	y) te this individual acquired /dd/yyyy)	vnership of the supp	lier identified in se	
Partner What is the effective dat application? (mm/dd/yyy What is the effective dat of this application? (mm	y) te this individual acquired /dd/yyyy)	vnership of the supp	lier identified in se	
Partner What is the effective dat application? (mm/dd/yyy What is the effective dat of this application? (mm	y) te this individual acquired /dd/yyyy)	vnership of the supp	lier identified in se	
Partner What is the effective dat application? (mm/dd/yyy What is the effective dat of this application? (mm	y) te this individual acquired /dd/yyyy)	vnership of the supp	lier identified in se	
Partner What is the effective dat application? (mm/dd/yyy What is the effective dat of this application? (mm	y) te this individual acquired /dd/yyyy)	vnership of the supp	lier identified in se	
Partner What is the effective dat application? (mm/dd/yyy What is the effective dat of this application? (mm	y) te this individual acquired /dd/yyyy)	vnership of the supp	lier identified in se	
Partner What is the effective dat application? (mm/dd/yyy What is the effective dat of this application? (mm	y) te this individual acquired /dd/yyyy)	vnership of the supp	lier identified in se	
Partner What is the effective dat application? (mm/dd/yyy What is the effective dat of this application? (mm	y) te this individual acquired /dd/yyyy)	vnership of the supp	lier identified in se	
Partner What is the effective dat application? (mm/dd/yyy What is the effective dat of this application? (mm	y) te this individual acquired /dd/yyyy)	vnership of the supp	lier identified in se	





Section 6: Ownership Interest and/or Managing Control Information (Individuals)

- B. Final Adverse Legal Action History
 - If no adverse legal action, check "No"
 - If any, check "Yes", then list details in section B2 and attach final adverse legal action documentation and/or resolutions

B. FINAL ADVERSE LEGAL ACTION HISTORY		
Complete this section for the individual reported in regarding what to report, please refer to section 3		ou need additional information
NOTE: If reporting more than one individual, copy reported.		6A and 6B for each individual
 Has the individual in section 6A above, under a final adverse legal action listed in section 3 of t 		
○ YES – continue below ○ NO – skip to se	ction 8	
If yes, report each final adverse legal action, wh court/administrative body that imposed the action		e federal or state agency or the
NOTE: To satisfy the reporting requirement, section attachments must be included.	6B2 must be filled out	in its entirety, and all applicable
FINAL ADVERSE LEGAL ACTION	DATE	ACTION TAKEN BY
SECTION 7: THIS SECTION INTENTIONAL	LY LEFT BLANK	
SECTION 7: THIS SECTION INTENTIONAL	LY LEFT BLANK	
SECTION 7: THIS SECTION INTENTIONAL	LY LEFT BLANK	
SECTION 7: THIS SECTION INTENTIONAL	LY LEFT BLANK	
SECTION 7: THIS SECTION INTENTIONAL	LY LEFT BLANK	
SECTION 7: THIS SECTION INTENTIONAL	LY LEFT BLANK	
SECTION 7: THIS SECTION INTENTIONAL	LY LEFT BLANK	





Section 8: Billing Agency/Agent Information

- Check box if section does not apply, otherwise furnish billing agency information
- If add or remove, furnish effective date
- Note: Entities using a billing agency are responsible for claims submitted on their behalf


If you use a billing ag	NG AGENCY/AGENT INFO It is a company or individual that gency/agent you must complete t or the accuracy of the claims subr	t you contract with to prepar this section. Even if you use a	
	ency/agent address cannot be the		dress completed in section
	ection does not apply and skip to	section 12.	
	nformation about your current b heck the applicable box, furnish t		
Change Add	Remove Effective D	Date (mm/dd/yyyy):	
BILLING AGENCY/AGE	ENT NAME AND ADDRESS		
Legal Business as reported	I to the Internal Revenue Service or Indiv	vidual Name as Reported to the Soci	al Security Administration
If Billing Agent: Date of Bi	irth (mm/dd/yyyy)		
Billing Agency Tax Identifi	ication Number or Billing Agent Social Se	ecurity Number (required)	
Billing Agency/Agent "Doi	ing Business As" Name (if applicable)		
Billing Agency/Agent Addr	ress Line 1 (Street Name and Number)		
Billing Agency/Agent Addr	ress Line 2 (Suite, Room, Apt. #, etc.)		
City/Town		State	ZIP Code + 4
Telephone Number	Fax Number (if applicable)	E-mail Address (if applicable)	
	SECTION INTENTIONALLY		
SECTION 9. THIS	SECTION INTENTIONALL		
	S SECTION INTENTIONAL	IV LEET BLANK	
	3 SECTION INTENTIONAL		
SECTION 10: THIS			
	S SECTION INTENTIONAL	IY LEFT BLANK	
	S SECTION INTENTIONAL	LY LEFT BLANK	
	S SECTION INTENTIONAL	LY LEFT BLANK	
	S SECTION INTENTIONAL	LY LEFT BLANK	
	S SECTION INTENTIONAL	LY LEFT BLANK	
	S SECTION INTENTIONAL	LY LEFT BLANK	
	S SECTION INTENTIONAL	LY LEFT BLANK	
	S SECTION INTENTIONAL	LY LEFT BLANK	
	S SECTION INTENTIONAL	LY LEFT BLANK	





Section 12: Supporting Documentation Information

• Required documentation







Section 13: Contact Person

- Copy and complete section for each contact person
 - Contact will be authorized to discuss issues concerning enrollment only
 - If add or remove, furnish effective date
 - First contact person listed will receive acknowledge notice and be notified if any additional information is needed by email

If questions arise durin reported below.	ng the processing	g of this applic	ation, your designate	d MAC will contact the individual
Change Add	Remove	Effective	Date (mm/dd/yyyy):	
First Name	M	liddle Initial	ast Name	Jr., Sr.,M.D., etc.
Contact Person Address Lin	e 1 (Street Name an	d Number)		
Contact Person Address Lin	e 2 (Suite, Room, etc	r.)		
City/Town			State	ZIP Code + 4
Telephone Number	Fax Number	(if applicable)	E-mail Address (if app	icable)
		(appresses)		





Section 14: Penalties for Falsifying Information

 Explains penalties for deliberately falsifying information on this application to gain or maintain enrollment in the Medicare Program

SECTION 14: PENALTIES FOR FALSIFYING INFORMATION ON THIS APPLICATION

This section explains the penalties for deliberately furnishing false information in this application to gain or maintain enrollment in the Medicare program.

- 1. 18 U.S.C. section 1001 authorizes criminal penalties against an individual who, in any matter within the jurisdiction of any department or agency of the United States, knowingly and willfully faisifies, conceals or covers up by any trick, scheme or device a material fact, or makes any false, fictitious, or fraudulent statements or representations, or makes any false writing or document knowing the same to contain any false, fictitious or fraudulent statement or entry. Individual offenders are subject to fines of up to \$250,000 and imprisonment for up to five years. Offenders that are organizations are subject to fines of up to \$500,000 (18 U.S.C. section 3571() also authorizes fines of up to twice the gross gain derived by the offender if it is greater than the amount specifically authorized by the sentening statute.
- 2. Section 11288(a)(1) of the Social Security Act authorizes criminal penalties against any individual who, "knowingly and willfully," makes or causes to be made any false statement or representation of a material fact in any application for any benefit or payment under a federal health care program. The offender is subject to fines of up to \$25,000 and/or imprisonment for up to five years.
- 3. The Civil False Claims Act, 31 U.S.C. Section 3729, imposes civil liability, in part, on any person who, with actual knowledge, deliberate ignorance or reckless disregard of truth or falsity (a) presents or causes to be presented to the United States Government or its contractor or agent a false or fraudulent claim for payment or approval; (b) uses or causes to be used a false record or statement material either to a false or fraudulent claim for approval; (b) uses or causes to be pay the Government; (c) concells or improperly avoids or decreases an obligation to pay or transmit money or property to the Government; (c) concells or improperly avoids or decreases an obligation of the False Claims Act. The False Claims Act imposes a civil penalty of between \$5,000 and \$10,000 per violation, as adjusted for inflation by the Federal Civil Penalties Inflation Adjustment Act, 28 U.S.C. 2461, plus three times the amount of damages sustained by the Government.
- 4. Section 1128A(a)(1) of the Social Security Act imposes civil liability, in part, on any person (including an organization, agency or other entity) that knowingly presents or causes to be presented to an officer, employee, or agent of the United States, or of any department or agency thereof, or of any state agency...a claim...that the Secretary determines is for a medical or other item or service that the person knows or should know.
- a. was not provided as claimed; and/or

b. the claim is false or fraudulent.

- This provision authorizes a civil monetary penalty of up to \$10,000 for each item or service, an assessment of up to three times the amount claimed, and exclusion from participation in the Medicare program and state health care programs.
- 5. 18 U.S.C. 1035 authorizes criminal penalties against individuals in any matter involving a health care benefit program who knowingly and willfully falsifies, conceals or covers up by any trick, scheme, or device a material fact; or makes any materially false, fictitious, or fraudulent statements or representations, or makes or uses any materially false fictitious, or fraudulent statement or entry, in connection with the delivery of or payment for health care benefits, items or services. The individual shall be fined or imprisoned up to 5 years or both.
- 6. 18 U.S.C. 1347 authorizes criminal penalties against individuals who knowing and willfully excute, or attempt, to execute a scheme or artifice to defraud any health care benefit program, or to obtain, by means of false or fraudulent pretenses, representations, or promises, any of the money or property owned by or under the control of any, health care benefit program in connection with the delivery of or payment for health care benefits; items, or services. Individuals shall be fined or imprisoned up to 10 years or both. If the violation results in serious bodily injury, an individual will be fined or imprisoned up to 20 years, or both. If the violation results in death, the individual shall be fined or imprisoned for any term of years or for life, or both.
- The United States Government may assert common law claims such as "common law fraud," "money paid by mistake," and "unjust enrichment." Remedies include compensatory and punitive damages, restitution, and recovery of the amount of the unjust profit.

CMS-855B (Rev. 03/2021)





33

Section 15: Certification Statement

- Definition of an authorized and delegated official
 - Authorized official is an appointed official
 - Delegated official is an individual delegated by an authorized official to report changes and updates

SECTION 15: CERTIFICATION STATEMENT

An **Authorized Official** is defined as an appointed official (for example, chief executive officer, chief financial officer, general partner, chairman of the board, or direct owner) to whom the organization has granted the legal authority to enroll it in the Medicare program, to make changes or updates to the organization's status in the Medicare program, and to commit the organization to fully abide by the statutes, regulations, and program instructions of the Medicare program.

A Delegated Official is defined as an individual who is delegated by an authorized official the authority to report changes and updates to the supplier's enrollment record. A delegated official must be an individual with an "ownership or control interest" in (as that term is defined in section 1124(a)(3) of the Social Security Act), or be a W-2 managing employee of the supplier.

Delegated officials may not delegate their authority to any other individual. Only an authorized official may delegate the authority to make changes and/or updates to the supplier's Medicare status. Even when delegate officials are reported in this application, an authorized official retains the authority to make any such changes and/or updates by providing his or her printed name, signature, and date of signature as required in section 158.

NOTE: Authorized officials and delegated officials must be reported in section 6, either on this application or on a previous application to this same MAC. If this is the first time an authorized and/or delegated official has been reported on the CMS-8558, you must complete section 6 for that individual and that individual must sign section 15.

By hisher signature(s), an authorized official binds the supplier to all of the requirements listed in the Certification Statement and acknowledges that the supplier may be denied entry to or revoked from the Medicare program if any requirements are not met.

Only an authorized official has the authority to sign (1) the initial enrollment application on behalf of the supplier and (2) add or remove additional authorized officials and delegated officials. Once the delegation of authority has been established all other enrollment application submissions can be signed by either an authorized official or delegated official.

By signing this application, an authorized official agrees to immediately notify the MAC if any information furnished on this application is not true, correct, or complete. In addition, an authorized official, by his/ner signature, agrees to notify the MAC of any future changes to the information contained in this form, after the supplier is enrolled in Medicare, in accordance with the timeframes established in 42 C.F.R. 424.516. (IDTF changes of information must be reported in accordance with 42 C.F.R. 410.33.)

The supplier can have as many authorized officials as it wants. If the supplier has more than two authorized officials, it should copy and complete this section as needed.

EACH AUTHORIZED AND DELEGATED OFFICIAL MUST HAVE AND DISCLOSE HIS/HER SOCIAL SECURITY NUMBER.

CMS-855B (Rev. 03/202





Section 15: Certification Statement

- A. Additional Requirements for Medicare Enrollment for Authorized Officials
 - Medicare requirements providers must meet and maintain in order to bill Medicare
 - By signing the form, the authorized official agrees to adhere to the requirements listed

SECTION 15: CERTIFICATION STATEMENT (Continued)

A. Additional Requirements for Medicare Enrollment for Authorized Officials

These are additional requirements that the supplier must meet and maintain in order to bill the Medicare program. Read these requirements carefully. By signing, the supplier is attesting to having read the requirements and understanding them.

By his/her signature(s), the authorized official(s) named below and the delegated official(s) named in section 15D agree to adhere to the following requirements stated in this Certification Statement:

- I authorize the Medicare contractor to verify the information contained herein. I agree to notify
 the Medicare contractor of any future changes to the information contained in this application in
 accordance with the timeframes established in 42 C-R. Section 424.516. I understand that any change in
 the business structure of this supplier may require the submission of a new application.
- 2. I have read and understand the Penalties for Falsifying Information, as printed in this application. I understand that any deliberate omission, mirrepresentation, or falsification of any information contained in this application or contained in any communication supplying information to Medicare, or any deliberate alteration of any text on this application form, may be punished by criminal, civil, or administrative penalties including, but not limited to, the denial or revocation of Medicare billing privileges, and/or the imposition of fines, civil damages, and/or imprisonment.
- 3. I agree to abide by the Medicare laws, regulations and program instructions that apply to me or to the organization listed in section 2.10 of this application. The Medicare laws, regulations, and program instructions are available through the Medicare Administrative Contractor. I understand that payment of a daim by Medicare is conditioned upon the claim and the underlying transaction complying with such laws, regulations and program instructions (including, but not limited to, the Federal Anti-Kickback Statute, 42 U.S.C. section 1320a-7b(b) (section 1128B(b) of the Social Security Act) and the Physician Self-Referral Law (Stark Law), 42 U.S.C. section 1395nn (Section 1877 of the Social Security Act)).
- 4. Neither this supplier, nor any five percent or greater owner, partner, officer, director, managing employee, authorized official, or delegated official thereof is currently sanctioned, suspended, debarred, or excluded by the Medicare or State Health Care Program, e.g., Medicaid program, or any other Federal program, or is otherwise prohibited from supplying services to Medicare or other Federal program beneficiaries.
- I agree that any existing or future overpayment made to the supplier by the Medicare program may be recouped by Medicare through the withholding of future payments.
- I will not knowingly present or cause to be presented a false or fraudulent claim for payment by Medicare, and I will not submit claims with deliberate ignorance or reckless disregard of their truth or falsity.
- 7. I authorize any national accrediting body whose standards are recognized by the Secretary as meeting the Medicare program participation requirements, to release to any authorized representative, employee, or agent of the Centers for Medicare & Medicaid Services (CMS), a copy of my most recent accreditation survey, together with any information related to the survey that CMS may require (including corrective action plans).

CMS-855B (Rev. 03/202





Section 15: Certification Statement

- B. Authorized Official Signature(s)
 - Authorized official sign and date
 - Must be original signature in ink
 - Stamped signatures are not acceptable
 - Copy and complete section for each new authorized official added


	CATION STA	TEMENT (Continued)		
B. AUTHORIZED OFFICIAL	L SIGNATURE	(S)			
1. 1 ST AUTHORIZED OFFICIA	L SIGNATURE				
I have read the contents of regulations, and program in contained herein is true, co aware that any information this fact in accordance with	nstructions of prrect, and com n in this applic	the Medicare plete and I a ation is not tr	program. By my signature uthorize the MAC to verify ue, correct, or complete, I	, I certify y this inf agree to	that the information ormation. If I become
If you are adding or remov complete the appropriate f			heck the applicable box, f	urnish th	e effective date, and
Add Remove		e (mm/dd/yyy	y):		
Authorized Official's Inform	nation and Sig	nature			
First Name	-	Middle Initial	Last Name		Jr., Sr., M.D., etc.
Telephone Number	Title/Position				<u> </u>
Authorized Official Signature (Fir	st, Middle, Last Na	ame, Jr., Sr., M.D.	, etc.)	Date S	igned (mm/dd/yyyy)
In or	rder to process	this applicati	ion it MUST be signed and	dated.	
regulations, and program i contained herein is true, co aware that any informatior this fact in accordance with If you are adding or remov complete the appropriate f Add Remove	prrect, and com n in this applica n the time fram ing an authori ields in this se	plete and I and ation is not tr nes established zed official, cl	uthorize the MAC to verify ue, correct, or complete, I d in 42 C.F.R. section 424.5 heck the applicable box, fi	y this inf agree to 516.	ormation. If I become notify the MAC of
Authorized Official's Inform	nation and Sig		Last Name		Ir Sr M.D. atr
First Name		nature Middle Initial	Last Name		Jr., Sr., M.D., etc.
	nation and Sig		Last Name		lr., Sr., M.D., etc.
First Name	Title/Position	Middle Initial		Date S	Jr., Sr., M.D., etc.
First Name Telephone Number Authorized Official Signature (Fir	Title/Position st, Middle, Last Na	Middle Initial ame, Jr., Sr., M.D.			
First Name Telephone Number Authorized Official Signature (Fir	Title/Position st, Middle, Last Na	Middle Initial ame, Jr., Sr., M.D.	, etc.)		
First Name Telephone Number Authorized Official Signature (Fir	Title/Position st, Middle, Last Na	Middle Initial ame, Jr., Sr., M.D.	, etc.)		
First Name Telephone Number Authorized Official Signature (Fir	Title/Position st, Middle, Last Na	Middle Initial ame, Jr., Sr., M.D.	, etc.)		
First Name Telephone Number Authorized Official Signature (Fir	Title/Position st, Middle, Last Na	Middle Initial ame, Jr., Sr., M.D.	, etc.)		
First Name Telephone Number Authorized Official Signature (Fir	Title/Position st, Middle, Last Na	Middle Initial ame, Jr., Sr., M.D.	, etc.)		





Section 15: Certification Statement

- C. Additional Requirements for Medicare Enrollment for Delegated Officials
 - Medicare requirements providers must meet and maintain in order to bill Medicare
 - By signing the form, the delegated official agrees to adhere to the requirements listed







Section 15: Certification Statement

- D. Delegated Official Signature(s)
 - Delegated official sign and date
 - Must be original signature in ink
 - Stamp signatures are not acceptable
 - Copy and complete section for each new delegated official added
 - Authorized official signature is also required for new delegated officials

 1st DELEGATED OFFICIAL SIGNA If you are adding or removing a de complete the appropriate fields in 	elegated official, che this section.		h the effective dat
Add Remove Effect	tive Date (<i>mm/dd/yy</i>) nd Signature	y):	
Delegated Official First Name	Middle Initial	Last Name	Jr., Sr., M.D.,
Delegated Official Signature (First, Middle	, Last Name, Jr., Sr., M.D.,	etc.)	Date Signed (mm
Check here If Delegated Official Is	a W-2 Employee	Telephone Number	
Authorized Official's Signature Assigning t	this Delegation (First, Mid	dle, Last Name, Jr., Sr., M.D., etc.)	Date Signed (mm
 2. 2ND DELEGATED OFFICIAL SIGNA If you are adding or removing a di complete the appropriate fields in 	elegated official, che	ck the applicable box, furnis	h the effective dat
complete the appropriate fields in			
	tive Date (mm/dd/yy)	y):	
Delegated Official's Information a	-		
Delegated Official First Name	Middle Initial	Last Name	Jr., Sr., M.D.,
Delegated Official Signature (First, Middle	e, Last Name, Jr., Sr., M.D.,	etc.)	Date Signed (mm
Chack bara If Dalagated Official in	a W-2 Employee	Telephone Number	
Check here If Delegated Official Is			
Authorized Official's Signature Assigning t		dle, Last Name, Jr., Sr., M.D., etc.)	Date Signed (mm
Authorized Official's Signature Assigning t In order to According to the Paperwork Reduction Act	this Delegation (First, Mid process this applicat	ion it MUST be signed and d	ated.
Authorized Official's Signature Assigning t	tof 1995, no persons are control number for this io 3 hours per response, in	ion it MUST be signed and d required to respond to a collection formation collection is 0938-1377 cluding the time to review instruction collection. If you have any comment	ated.





Attachment 1: Ambulance Service Suppliers

- A. Ambulance Suppler Transport Type
- B. Geographic Area
 - 1. Initial Reporting and/or Additions
 - 2. Deletions

ATTACHMENT 1: AMBULANCE SERVICE SUPPLIERS

All ambulance service suppliers enrolling in the Medicare program must complete this attachment.

A. AMBULANCE SUPPLIER TRANSPORT TYPE

This section is to be completed to indicate which ambulance service(s) you intend to provide.

If you are reporting a change to your ambulance supplier transport type, check the box below. This will replace any ambulance supplier transport type currently on file.

Change Effective Date (mm/dd/yyyy):

Are you enrolling as a: Non-Emergency Ambulance Emergency Ambulance Both a Non-Emergency Ambulance and an Emergency Ambulance

B. GEOGRAPHIC AREA

This section is to be completed with information about the geographic area in which this company provides ambulance services.

If you are changing, adding, or removing information, check the applicable box, furnish the effective date, and complete the appropriate fields in this section.

Change Add Remove Effective Date (mm/dd/yyyy)

Provide the city/town, and/or county, state/territory, and ZIP code for all locations where this ambulance company renders services.

NOTE: If the ambulance company has vehicles garaged within a different Medicare contractor's jurisdiction, a separate CMS-8558 enrollment application must be submitted to that Medicare Administrative Contractor (MAC).

1. Initial Reporting and/or Additions

If services are provided in selected cities/towns, and/or counties, provide the locations below. List ZIP codes only if they are not within the entire city/town.

CITY/TOWN	COUNTY	STATE/ TERRITORY	ZIP CODE

2. Deletions

If services are no longer provided in selected cities/towns, and/or counties, provide the locations below. List ZIP codes only if they are not within the entire city/town.

CITY/TOWN	COUNTY	STATE/ TERRITORY	ZIP CODE





Attachment 1: Ambulance Service Suppliers

C. State License Information

Change		priate fields in th		ve Date (mm/dd/yyyy):	
					e with state and local licensi
				vith the employer in case it	
		any licensed in th	e state whe	ere services are rendered ar	nd billed for? Yes ON
If NO, explain	why:				
If YES, provid services and b	e the licer pilling Med	nse information fo dicare. Attach a co	or the state opy of the o	where this ambulance serv current state license.	vice supplier will be rendering
License Number			Issuing Sta	te (if applicable)	Issuing City/Town (if applicable)
Effective Date (m	nm/dd/yyyy)			Expiration Date (mm/ddlyyyy)	

ATTACHMENT 1: AMBULANCE SERVICE SUPPLIERS (Continued)





Attachment 1: Ambulance Service Suppliers

• D. Vehicle Information

D. VEHICLE INFORMATION			
Complete this section with information about they provide. If there is more than one vehic each vehicle registration.			
To qualify as an air ambulance supplier, it is enrolling ambulance company, or the compa company, possesse a valid charter flight lice air ambulance. If the enrolling ambulance cortriticate must be the same as the enrolling as reported in sections 5 or 6) in this applicat another company, a copy of the lease agreent frow are chanqing, adding, or removing in the you are chanqing, adding, or removing in the possibility of the lease agreent frow are chanqing, adding, or removing in the possibility of the lease agreent frow are chanqing, adding, or removing in the possibility of the lease agreent from a section from the possibility of the possibility of possibility of poss	iny leas nse (FA ompany g ambu tion. If ment m	ing the air ambulance vehic A 135 Certificate) for the ai owns the aircraft, the own lance company's name (or ti the enrolling ambulance co ust accompany this enrollm	te to the enrolling ambulance rcraft being used as an er's name on the FAA 135 he ambulance company owner mpany leases the aircraft from ent application.
and complete the appropriate fields in this s	ection.	ve Date (mm/dd/yvyy):	,
Type (automobile, aircraft, boat, etc.)	Lilecu	Vehicle Identification Number	
Make (e.g., Ford)	Aodel (e.	., 350T)	Year (yyyy)
Does this vehicle provide:			
Advanced life support (Level 1) O YES	O NO		
Advanced life support (Level 2) O YES	\bigcirc NO		
Basic life support O YES	\bigcirc NO		
Emergency runs 🔿 YES	\bigcirc NO		
Non-emergency runs O YES	$\bigcirc \mathrm{NO}$		
Specialty care transport O YES	\bigcirc NO		
Land ambulance O YES	\bigcirc NO		
Air ambulance–fixed wing 🔿 YES	\bigcirc NO		
Air ambulance–rotary wing O YES	◯ NO		
Marine ambulance O YES	O NO		





• IDTF Performance Standards

ATTACHMENT 2: INDEPENDENT DIAGNOSTIC TESTING FACILITIES (IDTFS)

INDEPENDENT DIAGNOSTIC TESTING FACILITY (IDTF) PERFORMANCE STANDARDS

- Below is a list of the performance standards that an IDTF must meet in order to obtain or maintain their Medicare billing privileges. These standards, in their entirety, can be found in 42 C.F.R section 410.33(g).
- Operate its business in compliance with all applicable Federal and State licensure and regulatory requirements for the health and safety of patients.
- Provides complete and accurate information on its enrollment application. Changes in ownership, changes of location, changes in general supervision, and adverse legal actions must be reported to the Medicare Administrative Contractor (MAC) on the Medicare enrollment application within 30 calendar days of the change. All other changes to the enrollment application must be reported within 90 calendar days.
- Maintain a physical facility on an appropriate site. For the purposes of this standard, a post office box, commercial mail box, hotel or motel is not considered an appropriate site.
- a. The physical facility, including mobile units, must contain space for equipment appropriate to the services designated on the enrollment application, facilities for hand washing, adequate patient privacy accommodations, and the storage of both business records and current medical records within the office setting of the IDTF, or IDTF home office, not within the actual mobile unit.
- b. IDTF suppliers that provide services remotely and do not see beneficiaries at their practice location are exempt from providing hand washing and adequate patient privacy accommodations.
- 4. Have all applicable diagnostic testing equipment available at the physical site excluding portable diagnostic testing equipment. A catalog of portable diagnostic equipment, including diagnostic testing equipment serial numbers, must be maintained at the physical site. In addition, portable diagnostic testing equipment must be available for inspection within two business days of a CMS inspection request. The IDT must maintained at information of the diagnostic testing estimation and registration numbers, provide this information to the MAC upon request, and notify the MAC of any changes in equipment within 90 days.
- 5. Maintain a primary business phone under the name of the designated business. The primary business phone must be located at the designated site of the business, or within the home office of the mobile IDTF units. The telephone number or toll free numbers must be available in a local directory and through directory assistance.
- 6. Have a comprehensive liability insurance policy of at least \$300,000 per location that covers both the place of business and all customers and employees of the IDTF. The policy must be carried by a non-relative owned company. Failure to maintain required insurance at all times will result in revocation of the IDTF's billing privileges retroactive to the date the insurance lapsed. IDTF suppliers are responsible for providing the contact information for the issuing insurance agent and the underwriter. In addition, the IDTF must:
- a. Ensure that the insurance policy must remain in force at all times and provide coverage of at least \$300,000 per incident; and
- b. Notify the CMS designated contractor in writing of any policy changes or cancellations.
- 7. Agree not to directly solicit patients, which include, but is not limited to, a prohibition on telephone, computer, or in-person contacts. The IDTF must accept only those patients referred for diagnostic testing by an attending physician, who is furnishing a consultation or treating a beneficiary for a specific medical problem and who uses the results in the management of the beneficiary's specific medical problem. Non-physician practitioners may order test as set forth in section 410.3(a)(3).
- Answer, document, and maintain documentation of a beneficiary's written clinical complaint at the physical site of the IDTF (for mobile IDTFs, this documentation would be stored at their home office.) This includes, but is not limited to, the following:
- a. The name, address, telephone number, and Medicare beneficiary identifier of the beneficiary.
- b. The date the complaint was received; the name of the person receiving the complaint; and a
- summary of actions taken to resolve the complaint.
- c. If an investigation was not conducted, the name of the person making the decision and the reason for the decision.

CMS-855B (Rev. 03/2021)





- Performance Standards
- Instructions
- Diagnostic Radiology

ATTACHMENT 2: INDEPENDENT DIAGNOSTIC TESTING FACILITIES (IDTFS) (Continued)

- 9. Openly post these standards for review by patients and the public.
- 10. Disclose to the government any person having ownership, financial, or control interest or any other legal interest in the supplier at the time of enrollment or within 30 days of a change.
- 11. Have its testing equipment calibrated and maintained per equipment instructions and in compliance with applicable manufacturers suggested maintenance and calibration standards.
- 12. Have technical staff on duty with the appropriate credentials to perform tests. The IDTF must be able to produce the applicable federal or state licenses or certifications of the individuals performing these services.
- Have proper medical record storage and be able to retrieve medical records upon request from CMS or the MAC within 2 business days.
- 14. Permit CMS, including its agents, or its MACs, to conduct unannounced, on-site inspections to confirm the IDTF's compliance with these standards. The IDTF must be accessible during regular business hours to CMS and beneficiaries and must maintain a visible sign posting the normal business hours of the IDTF.
- With the exception of hospital-based and mobile IDTFs, a fixed base IDTF does not include the following:
- a. Sharing a practice location with another Medicare-enrolled individual or organization.
- b. Leasing or subleasing its operations or its practice location to another Medicare enrolled individual or organization.
- c. Sharing diagnostic testing equipment using in the initial diagnostic test with another Medicare enrolled individual or organization.
- Enrolls in Medicare for any diagnostic testing services that it furnishes to a Medicare beneficiary, regardless of whether the service is furnished in a mobile or fixed base location.
- 17. Bills for all mobile diagnostic services that are furnished to a Medicare beneficiary, unless the mobile diagnostic service is part of a service provided under arrangement as described in section 1861(w)(1) of the Act.

INSTRUCTIONS

If you perform diagnostic tests, other than clinical laboratory or pathology tests, and are required to enroll as an IDTF, you must complete this attachment. CMS requires the information in this attachment to determine whether the enrolling supplier meets all IDTF standards including, but not limited to, those listed above on this application. Not all suppliers that perform diagnostic tests are required to enroll as an IDTF.

If the IDTF is deleting an Interpreting Physician, a Technician who performs tests, or a Supervising Physician with this IDTF, complete section F of this attachment (below). Mail this attachment with original signatures to your designated MAC (NOTE: Supervising Physicians must sign section P). The MAC that services your State is responsible for processing your enrollment application information. To locate the mailing address for your designated MAC, go to <u>www.ems.gov/MedicareProviderSupEnroll</u>.

DIAGNOSTIC RADIOLOGY

Many diagnostic tests are radiological procedures that require the professional services of a radiologist. A radiologist's practice is generally different from those of other physicians because radiologists usually do not bill E&M codes or treat a patient's medical condition on an ongoing basis. A radiologist or group practice of radiologists is not necessarily required to enroll as an IDTF. If enrolling as a diagnostic radiology group practice or clinic and billing for the technical component of diagnostic radiological tests without enrolling as an IDTF (if the entity is a free standing diagnostic facility), it should contact the carrier to determine that it does not need to enroll as an IDTF.

A mobile IDTF that provides X-ray services is not classified as a portable X-ray supplier. Regulations governing IDTFs can be found at 42 C.F.R. 410.33.

CMS-855B (Rev. 03/2021)





- A. Standards Qualifications
- B. CPT-4 and HCPCS Codes
 - CPT-4 or HCPCS
 - Modifier
 - Equipment
 - Model Number



CPT-4 AND HCPCS CODES

Report all CPT-4 and HCPCS codes for which this IDTF will bill Medicare. Include the following:

- Provide the CPT-4 or HCPCS codes for which this IDTF intends to bill Medicare,
- The name and type of equipment used to perform the reported procedure, and
- The model number of the reported equipment.

The IDTF should report all Current Procedural Terminology, Version 4 (CPT-4) codes, Healthcare Common Procedural Coding System codes (HCPCS), and types of equipment (including the model number), for which it will perform tests, supervise, interpret, and/or bill. All codes reported must be for diagnostic tests that an IDTF is allowed to perform. Diagnostic tests that are clearly surgical in nature, which must be performed in a hospital or ambulatory surgical center, should not be reported.

Consistent with IDTF supplier standard 6 on page 37 of this application, all IDTFs enrolling in Medicare must have a comprehensive liability insurance policy of at least \$300,000 per location that covers both the place of business and all customers and employees of the IDTF. The policy must be carried by a non-relative owned company. Failure to maintain the required insurance at all times will result in revocation of the Medicare supplier billing number, retroactive to the date the insurance lapsed. Malpractice insurance policies do not demonstrate compliance with this requirement.

All IDTFs must submit a complete copy of the aforementioned liability insurance policy with this application.

A. STANDARDS QUALIFICATIONS

Provide the date this Independent Diagnostic Testing Facility met all current CMS standards (mm/dd/yyyy)

B. CPT-4 AND HCPCS CODES

If you are changing, adding, or removing information, check the applicable box, furnish the effective date, and complete the appropriate fields in this section.

Change Add Remove Effective Date (mm/dd/yyyy):

All codes and modifiers (if applicable) reported here must be for diagnostic tests that an IDTF is allowed to perform. Diagnostic tests that are clearly surgical in nature, which must be performed in a hospital or ambulatory surgical center, should not be reported. Clinical laboratory and pathology codes should not be reported. This page may be copied for additional codes or equipment.

	CPT-4 OR HCPCS CODE	MODIFIER (if applicable)	EQUIPMENT	MODEL NUMBER
1.				
2.				
3.				
4.				
5.				
6.				
7.				
8.				
9.				
0.				
1.				
2.				
13.				





C. Interpreting Physician Information

ATTACHMENT 2: INDEPENDENT DIAGNOSTIC TESTING FACILITIES (IDTFS) (Continued)

C. INTERPRETING PHYSICIAN INFORMATION

Check here if this section does not apply because the interpreting physician is enrolled in Medicare as an individual and will bill separately from the IDTF.

When a mobile unit of the IDTF performs a technical component of a diagnostic test and the interpretive physician is the same physician who ordered the test, the IDTF cannot bill for the interpretation. Therefore, these interpreting physicians should not be reported since the interpretive physician must submit his/her own claims for these tests.

All physicians whose interpretations will be billed by this IDTF with the technical component (TC) of the test (i.e., global billing) must be listed in this section. If there are more than two physicians, copy and complete this section as needed. All interpreting physicians must be currently enrolled in the Medicare program.

If you are billing for purchased interpretations, all requirements for purchased interpretations must be met.

1st Interpreting Physician Information

If you are changing, adding, or deleting information, check the applicable box, furnish the effective date, and complete the appropriate fields in this section.

Change	Add	Remove	e Effect	ive Date (mm/dd/yyyy):	
First Name			Middle Initial	Last Name	Jr., Sr.,M.D., etc.
Social Security	Number (SSN)			Date of Birth (mm/dd/yyyy) (Required)	
Medicare Ident	ification Numb	er (if issued)		NPI	

2nd Interpreting Physician Information

CMS-855B (Rev. 03/2021)

If you are changing, adding, or deleting information, check the applicable box, furnish the effective date, and complete the appropriate fields in this section.

Change Add Remove Effective Date (mm/dd/yyyy):

First Name	Middle Initial	Last Name	Jr., Sr.,M.D., etc.
Social Security Number (SSN)		Date of Birth (mm/dd/yyyy) (Required)	
Medicare Identification Number (if issued)		NPI	





D. Personnel (Technicians) Who Perform Tests

Complete #			D PERFORM TES	non-physician personnel who	perform to	ests for this IDT
				nicians), copy and complete t		
				means, copy and complete t	and section	as needed.
	el (Technician			tion, check the applicable bo	y furnish t	he effective da
			s in this section		ix, rumisir u	ne enective ua
Change	Add	Remov	e Effec	tive Date (mm/dd/yyyy):		
First Name			Middle Initial	Last Name	l	Ir., Sr.,M.D., etc.
Social Security	Number (SSN)			Date of Birth (mm/dd/yyyy) (Requi	ired)	
					-	
Is this techr	nician state li	icensed or st	tate certified?	(see instructions for clarificat		
License/Certifi	cation Number	(if applicable)		License/Certification Issue Date (m	nm/dd/yyyy) (if	applicable)
Is this tech	nician certifie	ed by a natio	onal credential	ing organization?		O YES O
Name of crede	entialing organi	zation (if appl	icable)	Type of Credentials (if applicable)		
If you are d		ling, or rem	oving information s in this section	tion, check the applicable bo tive Date (mm/dd/yyyy): Last Name		he effective da
If you are cl and comple	hanging, add te the appro	ling, or rem priate field:	oving informa s in this section e Effec	n. tive Date (mm/dd/yyyy):		
If you are cl and comple Change First Name	hanging, add te the appro	ling, or rem priate field:	oving informa s in this section e Effec	n. tive Date (mm/dd/yyyy):	1	
If you are cl and comple Change First Name Social Security	hanging, add te the appro Add Number (SSN)	ling, or rem priate field:	oving informa s in this sectior e Effec Middle Initial	n. tive Date (mm/dd/yyyy):	ired)	ir., Sr.,M.D., etc.
If you are cl and comple Change First Name Social Security Is this techr	hanging, add te the appro Add Number (SSN)	ling, or rem priate field: Remov	oving informa s in this sectior e Effec Middle Initial	h. tive Date (<i>mm</i> /dd/yyyy): Last Name Date of Birth (<i>mmlddlyyyy</i>) (Requi	ired)	Ir., Sr.,M.D., etc.
If you are cl and comple Change First Name Social Security Is this techr License/Certifi	hanging, add te the appro Add Number (SSN) nician state li cation Number	ing, or rem priate field: Remov icensed or st (if applicable)	oving informa s in this sectior e Effec Middle Initial tate certified?	tive Date (mm/dd/yyyy): Last Name Date of Birth (mm/sdd/yyyy) (Requi (see instructions for clarificat Ucense/Certification Issue Date (m	ired) tion)	ir, Sr.,M.D., etc.
If you are cl and comple Change First Name Social Security Is this techr License/Certifi Is this techr	hanging, add te the appro Add Number (SSN) nician state li cation Number	ling, or rem priate field: Remov iccensed or st (<i>if applicable</i>) ed by a natio	oving informa s in this sectior e Effec Middle Initial tate certified? onal credential	h. tive Date (mm/dd/yyyy): Last Name Date of Birth (mm/dd/yyyy) (Requi (see instructions for clarificat	ired) tion)	ir, Sr.,M.D., etc.





- E. Supervising Physicians
 - Definitions of types of Supervision
 - Signature and Date
 - Must be original signature in ink
 - Stamp signatures are not acceptable
 - If add or remove, furnish effective date

ATTACHMENT 2: INDEPENDENT DIAGNOSTIC TESTING FACILITIES (IDTFS) (Continued)

E. SUPERVISING PHYSICIANS

Complete this section with identifying information about the physician(s) who supervise the operation of the IDTF and who provides the personal, direct, or general supervision per 42 C.F.R. 410.32(b)(3). The supervising physician must also attest to his/her supervising responsibilities for the enrolling IDTF.

Information concerning the type of supervision (personal, direct, or general) required for performance of specific IDTF tests can be obtained from your MAC. All IDTFs must report at least one supervisory physician, and at least one supervising physician must perform the supervision requirements stated in 42 C.F.R. 410.32(b) (3). All supervisory physician(s) must be currently enrolled in Medicare. Under 42 CFR section 410.33(b)(1), each supervising physician must be limited to providing general supervision at no more than three IDTF sites. This applies to both fixed sites and mobile units where three concurrent operations are capable of performing tests.

The type of supervision being performed by each physician who signs the attestation in this section of this application should be listed in this section.

NOTE: If there is more than one supervising physician, copy and complete this section for each.

Definitions of the types of supervision are as follows:

- Personal Supervision means a physician must be in attendance in the room during the performance of the
 procedure.
- Direct Supparvision means the physician must be present in the office suite and immediately available to
 provide assistance and direction throughout the performance of the procedure. It does not mean that the
 physician must be present in the room when the procedure is performed.
- General Supervision means the procedure is provided under the physician's overall direction and control, but the physician's presence is not required during the performance of the procedure. General supervision also includes the responsibility that the non-physician personnel who perform the tests are qualified and properly trained and that the equipment is operated properly, maintained, calibrated and that necessary supplies are available.

If you are changing, adding, or removing information, check the applicable box, furnish the effective date, and complete the appropriate fields in this section.

Change Add	_		e Date (mm/dd/yyyy):	
First Name		Middle Initial	Last Name	Suffix (e.g., Jr., Sr.)
Social Security Number (Requ	ired)		Date of Birth (mm/dd/yyyy) (Re	equired)
Medicare Identification Numb	oer (if issued)		NPI	
Telephone Number	Fax Numb	er (if applicable)	E-mail Address (if applic	able)

CMS-855B (Rev. 03/2021)





- E. Supervising Physicians
 - Type of Supervision Provided
 - Other Supervision Sites

ATTACHMENT 2: INDEPENDENT DIAGNOSTIC TESTING FACILITIES (IDTFS) (Continued)

TYPE OF SUPERVISION PROVIDED

NOTE: Each supervising physician must be limited to providing general supervision to no more than three IDTF sites.

For each physician performing General Supervision, at least one of the three functions listed here must be checked. However, to meet the General Supervision requirement, in accordance with 42 C.F.R. 410.33(b), the enrolling IDTF must have at least one supervisory physician for each of the three functions. For example, two physicians may be responsible for function 1, a third physician may be responsible for function 2, and a fourth physician may be responsible for function 3. All four supervisory physician stude using complete and sign the supervisory physician section of this application. Each physician should only check the function(s) he/she actually performs.

Assumes responsibility for the overall direction and control of the quality of testing performed.

Assumes responsibility for assuring that the non-physician personnel who actually perform the diagnostic procedures are properly trained and meet required qualifications.

□ Assumes responsibility for the proper maintenance and calibration of the equipment and supplies necessary to perform the diagnostic procedures.

OTHER SUPERVISION SITES

CMS-855B (Rev. 03/2021)

Does this supervising physician provide supervision at any other IDTF?......O YES ONO If yes, list all other IDTFs for which this physician provides supervision. For more than five, copy this sheet.

	NAME OF FACILITY	ADDRESS	TAX IDENTIFICATION NUMBER	LEVEL OF SUPERVISION
1.				
2.				
з.				
4.				
5.				

N national government SERVICES



- E. Supervising Physicians
 - Attestation Statement for Supervision Physicians
 - List HCPCS codes, will NOT be acting as supervisor
 - Signature and date

ATTACHMENT 2: INDEPENDENT DIAGNOSTIC TESTING FACILITIES (IDTFS) (Continued)

E. SUPERVISING PHYSICIANS (Continued)

CMS-855B (Rev. 03/2021)

ATTESTATION STATEMENT FOR SUPERVISING PHYSICIANS

All Supervising Physician(s) rendering supervisory services for this IDTF must sign and date this section. All signatures must be original.

- I am not acting as a Supervising Physician for the following CPT-4 and/or HCPCS codes reported in this Attachment.

CPT-4 OR HCPCS CODE	MODIFIER (if applicable)	CPT-4 OR HCPCS CODE	MODIFIER (if applicable
3. Signature of Supervising Physici	an (First, Middle, Last, Jr., Sr., M.D.,	. D.O., etc.)	Date (mm/dd/yyyy)

In order to process this application it MUST be signed and dated.





Attachment 3: OTP

- Instructions on reporting employees who are legally authorized to order and/or dispense controlled substances
- Adverse History and Ineligibility
 - Must not employ any individual who meets listed criteria

ATTACHMENT 3: OPIOID TREATMENT PROGRAM PERSONNEL

All Opioid Treatment Programs enrolling in the Medicare program must complete this attachment.

Information for Individuals Legally Authorized to Order and/or Dispense Controlled Substances at OTP Facility

The OTP must include the following information for all employees, whether W-2 or not, and contracted staff, who are legally authorized to order and/or dispense controlled substances, whether or not the individual is currently ordering and/or dispensing at the OTP facility.

Ordering personnel

- First, Last Name, Middle Initial (if applicable)
- Date of Birth
 Social Security Number (SSN)
- Social Security Numi
 Practitioner Type
- Active and Valid NPI
- License Number

Dispensing personnel

- First, Last Name, Middle Initial (if applicable)
- Date of Birth
- Social Security Number (SSN)
- Practitioner Type
 Active and Valid NPI
- Active and Valid NPI
 License Number

CMS-855B (Rev. 03/2021

Adverse History and Ineligibility Under the OTP Standards in 42 C.F.R § 424.67, an OTP provider must not employ, as a W2 employee or not, or contract with anyone who meets any of the ineligibility criteria outlined below, whether or not the individual is currently ordering or dispensing at the OTP facility.

- Currently is revoked from Medicare under § 424.535 or any other applicable section in Title 42, and under an active reenrollment bar.
- Currently is on the preclusion list pursuant to 42 C.F.R. § 422.222 or § 423.120(c)(6)
- Currently is excluded by the Department of Health and Human Services (DHHS) Office of Inspector General (OIG).
- Has a prior action, including but not limited to a reprimand, fine, or restriction, by a state oversight board for professional misconduct issues relating to patient harm.





Attachment 3: OTP

A. Ordering Personnel Identification

	IG PERSON	NEL IDENTIFIC	ATION		
Note: Copy a	and complet	te this section if	f more than th	ree OTP ORDERING personnel nee	ed to be reported.
				rted OTP ordering personnel or a tive date, and complete the appr	
Change	Add	Remove	Effective	Date (mm/dd/yyyy):	
First Name of (OTP Ordering F	ersonnel	Middle Initial	Last Name of OTP Ordering Personnel	Suffix (e.g., Jr., Sr., M.D., et
Social Security	Number (SSN)			Date of Birth (mm/dd/yyyy)	
NPI				License Number	
Practitioner Ty	pe				
personnel, c section.	heck the ap	plicable box, fu	rnish the effec	rted OTP ordering personnel or a tive date, and complete the appr Date (mm/dd/yyyy):	opriate fields in this
First Name of (OTP Ordering F	Personnel	Middle Initial	Last Name of OTP Ordering Personnel	Suffix (e.g., Jr., Sr., M.D., etc
Social Security	Number (SSN)			Date of Birth (mm/dd/yyyy)	
NPI				License Number	
Practitioner Ty	pe				
If you are ch personnel, c section.	hanging info heck the ap	plicable box, fu	rnish the effec	rted OTP ordering personnel or a tive date, and complete the appr	
If you are ch personnel, c section.	hanging info heck the ap	plicable box, fu	rnish the effec	tive date, and complete the appr Date (mm/dd/yyyy):	opriate fields in this
If you are ch personnel, c section. Change First Name of O	hanging info heck the ap Add OTP Ordering F	plicable box, fu Personnel	rnish the effec	tive date, and complete the appr Date (mm/dd/yyyy): Last Name of OTP Ordering Personnel	opriate fields in this
If you are ch personnel, c section.	hanging info heck the ap Add OTP Ordering F	plicable box, fu Personnel	rnish the effec	tive date, and complete the appr Date (mm/dd/yyyy):	opriate fields in this
If you are ch personnel, c section. Change First Name of O	hanging info heck the ap Add OTP Ordering F	plicable box, fu Personnel	rnish the effec	tive date, and complete the appr Date (mm/dd/yyyy): Last Name of OTP Ordering Personnel	opriate fields in this
If you are ch personnel, c section. Change First Name of (Social Security	nanging info heck the ap Add OTP Ordering F Number (SSN)	plicable box, fu Personnel	rnish the effec	tive date, and complete the appr Date (mm/dd/yyyy): Last Name of OTP Ordering Personnel Date of Birth (mm/dd/yyy)	opriate fields in this
If you are ch personnel, c section. Change First Name of C Social Security NPI	nanging info heck the ap Add OTP Ordering F Number (SSN)	plicable box, fu Personnel	rnish the effec	tive date, and complete the appr Date (mm/dd/yyyy): Last Name of OTP Ordering Personnel Date of Birth (mm/dd/yyy)	opriate fields in this
If you are ch personnel, c section. Change First Name of C Social Security NPI	nanging info heck the ap Add OTP Ordering F Number (SSN)	plicable box, fu Personnel	rnish the effec	tive date, and complete the appr Date (mm/dd/yyyy): Last Name of OTP Ordering Personnel Date of Birth (mm/dd/yyy)	opriate fields in this
If you are ch personnel, c section. Change First Name of C Social Security NPI	nanging info heck the ap Add OTP Ordering F Number (SSN)	plicable box, fu Personnel	rnish the effec	tive date, and complete the appr Date (mm/dd/yyyy): Last Name of OTP Ordering Personnel Date of Birth (mm/dd/yyy)	opriate fields in this
If you are ch personnel, c section. Change First Name of C Social Security NPI	nanging info heck the ap Add OTP Ordering F Number (SSN)	plicable box, fu Personnel	rnish the effec	tive date, and complete the appr Date (mm/dd/yyyy): Last Name of OTP Ordering Personnel Date of Birth (mm/dd/yyy)	opriate fields in this
If you are ch personnel, c section. Change First Name of C Social Security NPI	nanging info heck the ap Add OTP Ordering F Number (SSN)	plicable box, fu Personnel	rnish the effec	tive date, and complete the appr Date (mm/dd/yyyy): Last Name of OTP Ordering Personnel Date of Birth (mm/dd/yyy)	opriate fields in this
If you are ch personnel, c section. Change First Name of C Social Security NPI	nanging info heck the ap Add OTP Ordering F Number (SSN)	plicable box, fu Personnel	rnish the effec	tive date, and complete the appr Date (mm/dd/yyyy): Last Name of OTP Ordering Personnel Date of Birth (mm/dd/yyy)	





Attachment 3: OTP

B. Dispensing Personnel Identification

0. 0151 21151	ING PERSO	NNEL IDENTIF	ICATION			
NOTE: Copy	and comple	te this section i	f more than th	aree OTP DISPENSING personnel n	eed to be reported.	
				rted OTP Dispensing personnel or effective date, and complete the		
Change	Add	Remove	Effective	a Date (mm/dd/yyyy):		
First Name of C	OTP Dispensing	Personnel	Middle Initial	Last Name of OTP Dispensing Personnel	Suffix (e.g., Jr., Sr., M.D., e	
Social Security	Number (SSN)			Date of Birth (mm/dd/yyyy)		
NPI				License Number		
Practitioner Typ	pe					
section.	Add	Remove	Effective	effective date, and complete the Date (mm/dd/yyyy):		
First Name of C	OTP Dispensing	Personnel	Middle Initial	Last Name of OTP Dispensing Personnel	Suffix (e.q., Jr., Sr., M.D., e	
Social Security	Number (SSN)			Date of Birth (mm/dd/yyyy)		
NPI				License Number		
Practitioner Typ	pe					
If you are ch	anging info	rmation about e applicable bo	currently repo x, furnish the	rted OTP Dispensing personnel or effective date, and complete the	adding or removing appropriate fields in t	
If you are ch OTP personn section.	anging info	rmation about e applicable bo	x, furnish the	rted OTP Dispensing personnel or effective date, and complete the o Date (mm/dd/yyyy):	adding or removing appropriate fields in t	
If you are ch OTP personn section.	anging info nel, check th	e applicable bo	x, furnish the	effective date, and complete the	appropriate fields in t	
If you are ch OTP personn section.	anging info nel, check th Add DTP Dispensing	e applicable bo	x, furnish the Effective	effective date, and complete the	appropriate fields in t	
If you are ch OTP personn section. Change First Name of C	anging info nel, check th Add DTP Dispensing	e applicable bo	x, furnish the Effective	effective date, and complete the	appropriate fields in t	
If you are ch OTP personn section. Change First Name of C Social Security 1 NPI	anging info nel, check th Add DTP Dispensing Number (SSN)	e applicable bo	x, furnish the Effective	effective date, and complete the Date (<i>mm/dd/yyyyy</i>): Last Name of OTP Dispensing Personnel Date of Birth (<i>mmlddlyyyy</i>)	appropriate fields in	
If you are ch OTP personn section. Change First Name of C Social Security I	anging info nel, check th Add DTP Dispensing Number (SSN)	e applicable bo	x, furnish the Effective	effective date, and complete the Date (<i>mm/dd/yyyyy</i>): Last Name of OTP Dispensing Personnel Date of Birth (<i>mmlddlyyyy</i>)	appropriate fields in	
If you are ch OTP personn section. Change First Name of C Social Security 1 NPI	anging info nel, check th Add DTP Dispensing Number (SSN)	e applicable bo	x, furnish the Effective	effective date, and complete the Date (<i>mm/dd/yyyyy</i>): Last Name of OTP Dispensing Personnel Date of Birth (<i>mmlddlyyyy</i>)	appropriate fields in	
If you are ch OTP personn section. Change First Name of C Social Security 1 NPI	anging info nel, check th Add DTP Dispensing Number (SSN)	e applicable bo	x, furnish the Effective	effective date, and complete the Date (<i>mm/dd/yyyyy</i>): Last Name of OTP Dispensing Personnel Date of Birth (<i>mmlddlyyyy</i>)	appropriate fields in	
If you are ch OTP personn section. Change First Name of C Social Security 1 NPI	anging info nel, check th Add DTP Dispensing Number (SSN)	e applicable bo	x, furnish the Effective	effective date, and complete the Date (<i>mm/dd/yyyy)</i> :	appropriate fields in t	
If you are ch OTP personn section. Change First Name of C Social Security 1 NPI	anging info nel, check th Add DTP Dispensing Number (SSN)	e applicable bo	x, furnish the Effective	effective date, and complete the Date (<i>mm/dd/yyyy)</i> :	appropriate fields in t	
If you are ch OTP personn section. Change First Name of C Social Security 1 NPI	anging info nel, check th Add DTP Dispensing Number (SSN)	e applicable bo	x, furnish the Effective	effective date, and complete the Date (<i>mm/dd/yyyy)</i> :	appropriate fields in t	
If you are ch OTP personn section. Change First Name of C Social Security 1 NPI	anging info nel, check th Add DTP Dispensing Number (SSN)	e applicable bo	x, furnish the Effective	effective date, and complete the Date (<i>mm/dd/yyyy)</i> :	appropriate fields in t	
If you are ch OTP personn section. Change First Name of C Social Security 1 NPI	anging info lel, check th Add JTP Dispensing Number (SSN)	e applicable bo	x, furnish the Effective	effective date, and complete the Date (<i>mm/dd/yyyy)</i> :	appropriate fields in t	





Medicare Supplier Enrollment Application Privacy Act Statement

DEPARTMENT OF HEALTH AND HUMAN SERVICE CENTERS FOR MEDICARE & MEDICAID SERVICES

MEDICARE SUPPLIER ENROLLMENT APPLICATION PRIVACY ACT STATEMENT

The Authority for maintenance of the system is given under provisions of sections 1102(a) (Title 42 U.S.C. 1302(a)), 1128 (42 U.S.C. 1320(a)), 1128 (42 U.S.C. 1320(a)), 1128 (42 U.S.C. 1320(a)), 1814 (42 U.S.C. 1395(a)), 1814 (42 U.S.C. 1396(a)), 1814

The information collected here will be entered into the Provider Enrollment, Chain and Ownership System (PECOS).

PECOS will collect information provided by an applicant related to identity, qualifications, practice locations, ownership, billing agency information, reassignment of benefits, electronic funds transfer, the NPI and related organizations. PECOS will also maintain information on business owners, chain home offices and provider/chain associations, managing/directing employees, partners, authorized and delegated officials, supervising physicians of the supplier, ambulance vehicle information, and/or interpreting physicians and related technicians. This system of records will contain the names, social security numbers (SSN), date of birth (DOB), and employer identification numbers (EIN) and NPI's for each disclosing entity, owners with 5 percent or more ownership or control interest, as well as managing/directing employees. Managing/directing employees include general manager, business managers, administrators, directors, and other individuals who exercise operational or managerial control over the provider/ supplier. The system will also contain Medicare identification numbers (i.e., CCN, PTAN and the NPI), demographic data, professional data, past and present history as well as information regarding any adverse legal actions such as exclusions, sanctions, and felonious behavior.

The Privacy Act permits CMS to disclose information without an individual's consent if the information is to be used for a purpose that is compatible with the purpose(s) for which the information was collected. Any such disclosure of data is known as a "routine use," The CMS will only release PECOS information that can be associated with an individual as provided for under Section III "Proposed Routine Use Disclosures of Data in the System." Both identifiable and non-identifiable data may be disclosed under a routine use. CMS will only collect the minimum personal data necessary to achieve the purpose of PECOS. Below is an abbreviated summary of the six routine uses. To view the routine uses in their entirety go to: <u>https://www.sn.gov/</u> <u>Research-Statistic-Data-and-Systems/Tompute-Data-and-Systems/Tomacy/Domloads/0532-PECOS.pdf</u>.

- 1. To support CMS contractors, consultants, or grantees, who have been engaged by CMS to assist in the
- performance of a service related to this collection and who need to have access to the records in order to perform the activity.
- To assist another Federal or state agency, agency of a state government or its fiscal agent to:

 Contribute to the accuracy of CMS's proper payment of Medicare benefits,
- b. Enable such agency to administer a Federal health benefits program that implements a health benefits program funded in whole or in part with federal funds, and/or
- c. Evaluate and monitor the quality of home health care and contribute to the accuracy of health insurance operations.
- To assist an individual or organization for research, evaluation or epidemiological projects related to the prevention of disease or disability, or the restoration or maintenance of health, and for payment related projects.
- To support the Department of Justice (DOJ), court or adjudicatory body when:

 The agency or any component thereof, or
- b. Any employee of the agency in his or her official capacity, or
- c. Any employee of the agency in his or her individual capacity where the DOJ has agreed to represent the employee. or
- d. The United States Government, is a party to litigation and that the use of such records by the DOJ, court or adjudicatory body is compatible with the purpose for which CMS collected the records.
- To assist a CMS contractor that assists in the administration of a CMS administered health benefits program, or to combat fraud, waste, or abuse in such program.

NGSM

 To assist another Federal agency to investigate potential fraud, waste, or abuse in, a health benefits program funded in whole or in part by Federal funds.

The applicant should be aware that the Computer Matching and Privacy Protection Act of 1988 (P.L. 100-503) amended the Privacy Act, 5 U.S.C. section 552a, to permit the government to verify information through computer matching.



Supporting Documentation

Key Documents

- The following key documents are required when applicable
 - CMS-460 Medicare Participating Physician or Supplier Agreement
 - CMS-588 Electronic Funds Transfer Authorization Agreement and voided check or bank letter
 - IRS document with legal business name and TIN or EIN confirmation
 - IRS form CP-575, IRS form 147c. IRS form 501(c)(3)
 - Final adverse legal action documentation and resolution
 - Application fee receipt (2025 <u>application fee</u> = \$**730**)
 - Revalidation notice (if applicable)





Process After Submission

After Submission

- Contact person on application will receive by email
 - Acknowledgement Notice
 - Add to safe sender list
 - NGS-PE-Communications@elevancehealth.com
 - Development requests for additional information
 - Respond within 30 days
 - Response letter
 - Rejection or deactivation for incomplete/no response to development request
 - Approval





Check Application Status

Check Application Status Tool

 Go to <u>our website</u> > Resources > Tools & Calculators > <u>Check</u> <u>Provider Enrollment Application Status</u>

Resources > Too	ls & Calculators								
СНЕС	K PROVIDER ENROLLME	NT APPLICATION STATUS							
This inquiry too	l can be used to check on the status of your CMS-855 enro	ollment application.							
How to Se	earch								
To perform a search please enter into a field below either a valid case number/web tracker ID (Option 1) or a valid National Provider Identifier (NPI) and last five digits of the Tax Identification Number (TIN) combination (Option 2).									
	Online 4	Orbing 2							
	Case Number / Web Tracker Id	NPI							
		TIN (last five digits)							
	Submit	Clear							





Check Application Status: IVR System

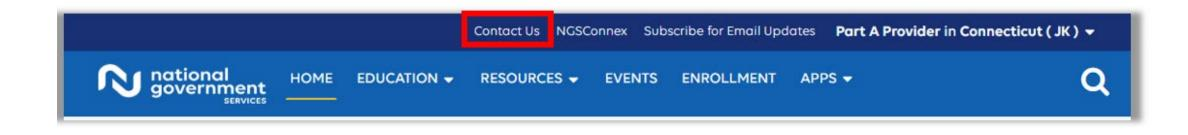
- IVR system
 - Our website > Resources > Contact Us > Interactive Voice Response System
 - IVR will request following information after selecting Provider Enrollment
 - Case number/web tracker ID; or
 - National Provider Identifier (NPI) and Tax Identification Number (TIN of group) or Social Security Number (SSN of individual)





Resources

NGS Website



Mailing Addresses

For ADRs, claims, EDI, FOIA, medical policy, enrollment, or other inquiries.

Provider Enrollment





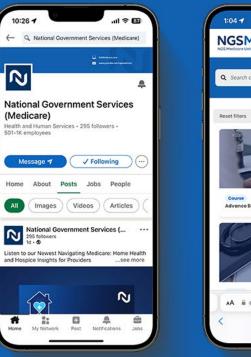
Revalidation Links

- <u>Prevent Revalidation Processing Delays</u>
- <u>Supporting Documentation Required for Enrollment</u> <u>Revalidations</u>











Connect with us on social media



YouTube Channel Educational Videos

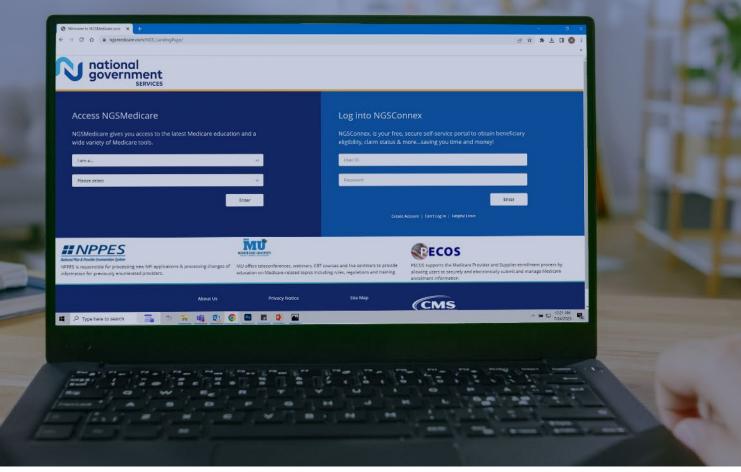








Find us online





www.NGSMedicare.com Online resources, event calendar, LCD/NCD, and tools

IVR System

The interactive voice response system (IVR) is available 24-hours a day, seven days a week to answer general inquiries



NGSConnex Web portal for claim information



Sign up for Email Updates

Subscribe for Email updates at the top of any NGSMedicare.com webpage to stay informed of news





Questions?

Thank you!